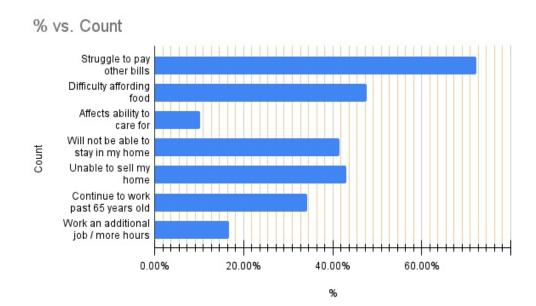
	1-5 year residen	6-10 year reside	11-15 year resid	16-20 year resid	21-25 year resid	26-30 year resid	30+ year resider	AVERAGE	
Average Current Rent	910.24	849.07	885.35	843.98	763.00	629.07	600.50	\$783.03	
Annual Increase	63.37	41.83	31.90	27.36	18.28	15.31	9.39	\$29.63	
Percent Value of Average Annual Rent Increase	8.81	8.01	6.66	8.06	5.41	7.63	4.22	6.97	%
Percent of Residents Charged an Increase Above 10%	42.05	30.00	13.64	52.17	12.50	28.57	0.00	25.56	%
Percent of Residents Charged an Increase of 10% or Less	57.95	70.00	86.36	47.83	87.50	71.43	100.00	74.44	%

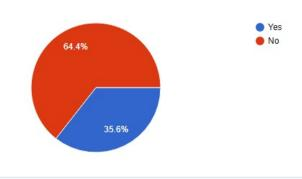






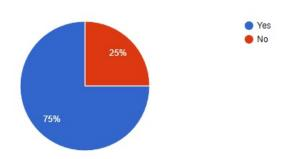
Have you experienced an issue with rent increasing for the buyer?

492 responses

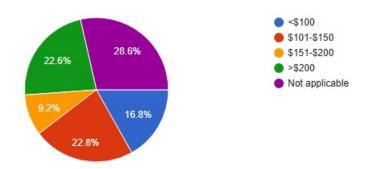


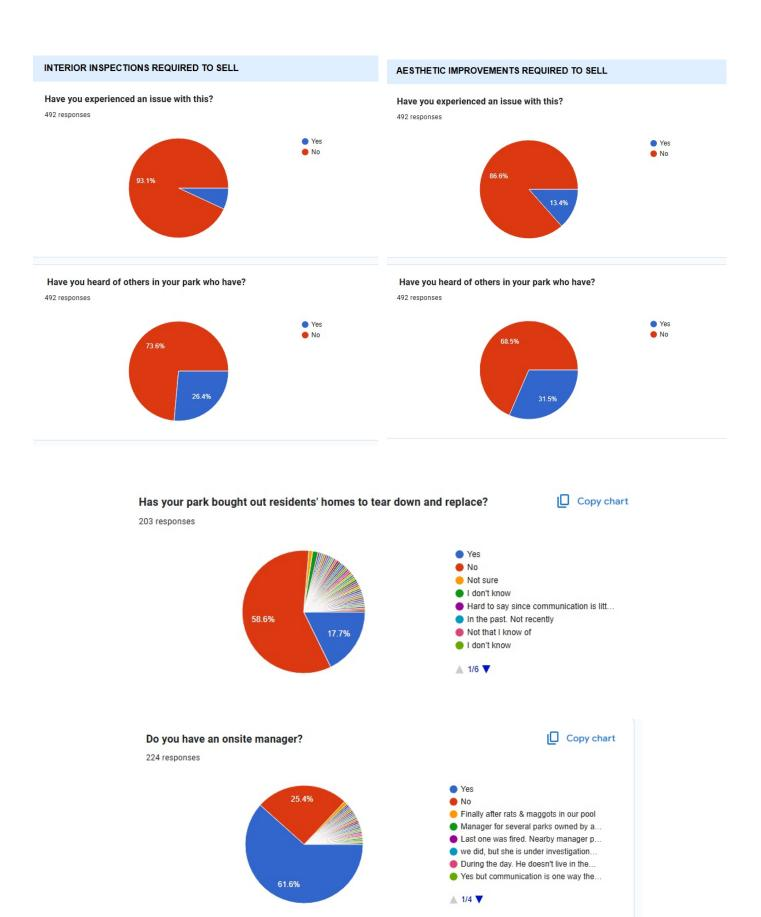
Have you heard of others in your park who have?

492 responses

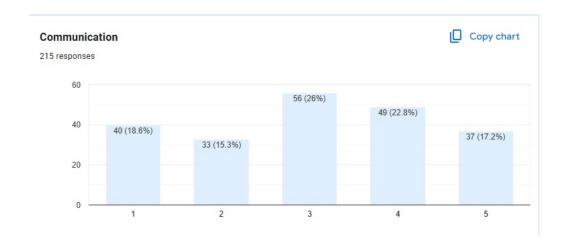


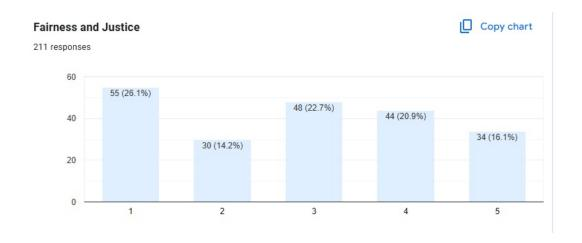
How much, approximately, does the park increase rent for a new buyer? 434 responses

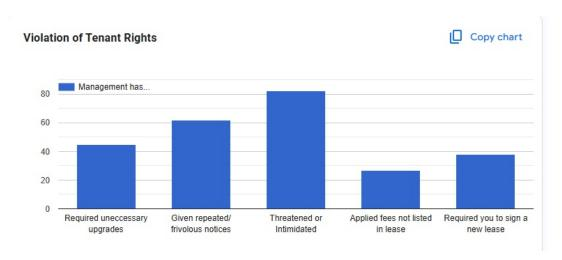


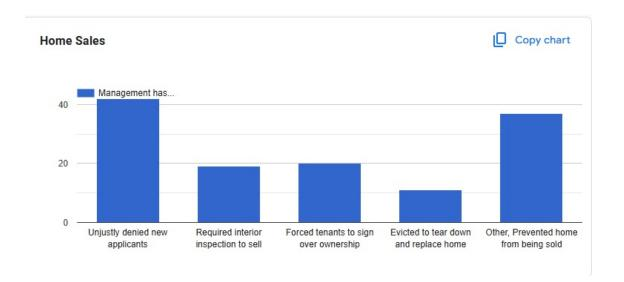


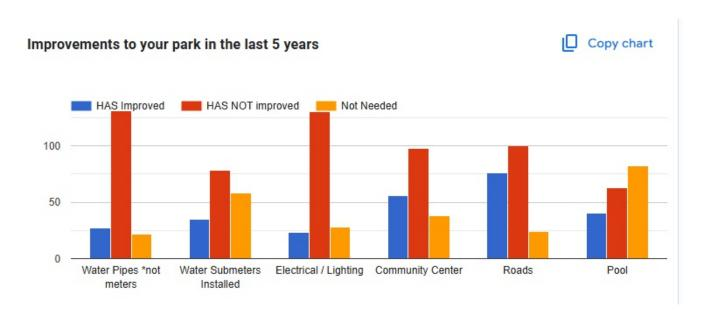
Please rate your park management on the following categories:

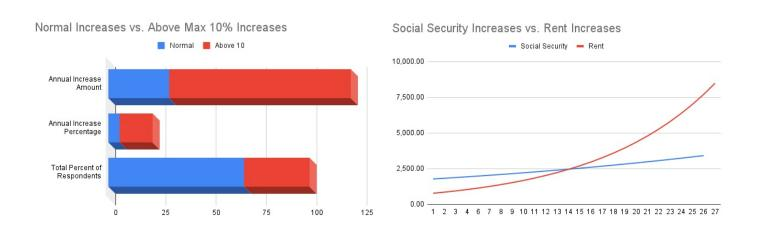












Current 10% increase vs. Avg COLA increase at 2.75%

Years	Social Security	Rent	Rent
1	1,783.55	783.03	783.03
2	1,832.60	861.33	804.56
3	1,882.99	947.47	826.69
4	1,934.78	1,042.21	849.42
6	1,987.98	1,146.43	872.78
7	2,042.65	1,261.08	896.78
8	2,098.83	1,387.19	921.44
9	2,156.54	1,525.90	946.78
10	2,215.85	1,678.49	972.82
11	2,276.78	1,846.34	999.57
12	2,339.40	2,030.98	1,027.06
13	2,403.73	2,234.08	1,055.31
14	2,469.83	2,457.48	1,084.33
15	2,537.75	2,703.23	1,114.15
16	2,607.54	2,973.56	1,144.79
17	2,679.25	3,270.91	1,176.27
18	2,752.93	3,598.00	1,208.61
19	2,828.63	3,957.80	1,241.85
20	2,906.42	4,353.58	1,276.00
21	2,986.35	4,788.94	1,311.09
22	3,068.47	5,267.83	1,347.15
23	3,152.85	5,794.62	1,384.19
24	3,239.56	6,374.08	1,422.26
25	3,328.64	7,011.49	1,461.37
26	3,420.18	7,712.64	1,501.56
27		8,483.90	1,542.85

Data	1-5 year resider	6-10 year reside	11-15 year resid	16-20 year resid	21-25 year resid	26-30 year resid	30+ year resider	TOTAL		AVERAGE
Total responses	195.00	140.00	66.00	23.00	16.00	7.00	9.00	456.00	#	
Number of Residents Charge an Increase Above 10%	82.00	42.00	9.00	12.00	2.00	2.00	0.00	149.00		
Number of Residents Charge an Increase of 10% or Less	113.00	98.00	57.00	11.00	14.00	5.00	9.00	307.00		
Percent of Residents Charged an Increase Above 10%	42.05	30.00	13.64	52.17	12.50	28.57	0.00	178.93	%	25.56
Percent of Residents Charged an Increase of 10% or Less	57.95	70.00	86.36	47.83	87.50	71.43	100.00	521.07	%	74.44
Average Starting Rent	719.47	521.93	479.29	339.63	338.00	200.50	222.72	2,821.54	\$	403.08
Average Current Rent	910.24	849.07	885.35	843.98	763.00	629.07	600.50	5,481.21	\$	783.03
Total Rent Increase	190.77	327.14	406.06	504.35	425.00	428.57	377.78	2,659.67	\$	379.95
Average Years Lived in Park	3.01	7.82	12.73	18.43	23.25	28.00	40.22	133.47	#	19.07
Annual Increase	63.37	41.83	31.90	27.36	18.28	15.31	9.39	207.44	\$	29.63
Percent Value of Average Annual Rent Increase	8.81	8.01	6.66	8.06	5.41	7.63	4.22	48.79	%	6.97
Sum of all increases	13,470.00	6,010.00	2,119.91	631.73	290.22	107.02	84.31	22,713.19		
total responses	195.00	140.00	66.00	23.00	16.00	7.00	9.00	456.00		
Average Total Increased Amount	69.08	42.93	32.12	27.47	18.14	15.29	9.37	214.39	\$	30.63
Average Amount of Increase where Increased	91.63	45.19	32.12	27.47	19.35	15.29	9.37	240.41	\$	34.34
Percent of Residents Charged No Increase	24.62	5.00	0.00	0.00	6.25	0.00	0.00	35.87	%	5.12
Percent of Residents Charged an Increase	75.38	95.00	100.00	100.00	93.75	100.00	100.00	664.13	%	94.88
Amlount of Average Rent Incfrease within 10% Max	33.36	32.74	29.20	22.33	17.08	11.25	9.37	155.33	\$	22.19
Percent Value of Rent Increase within 10% Max	4.60	6.11	5.88	5.71	5.54	5.61	4.34	37.79	%	5.40
Amount of Rent Increase where Above 10% Max	114.95	66.39	50.61	32.17	25.54	25.40	0.00	315.06	\$	45.01
Percent Value of Rent Increase where Above 10% Max	17.71	15.10	19.42	13.10	12.74	12.67	0.00	90.73	%	12.96