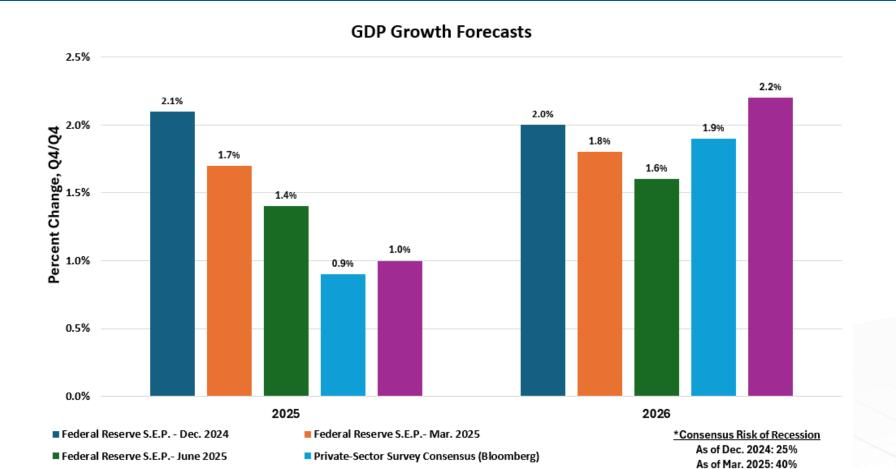
### Oregon Economic Forecast





### Growth forecasts slip amid trade tensions





S&P Forecast

### Loss of growth momentum in OR over past year—will it continue?



#### **Oregon and US Real GDP Growth Over Time**





- Oregon GDP trailed the US by an average of 1.2 percentage points in 2024.
- If this deviation continues, it suggest Oregon GDP stagnation in 2025.

## New vehicle purchases at odds with souring sentiment



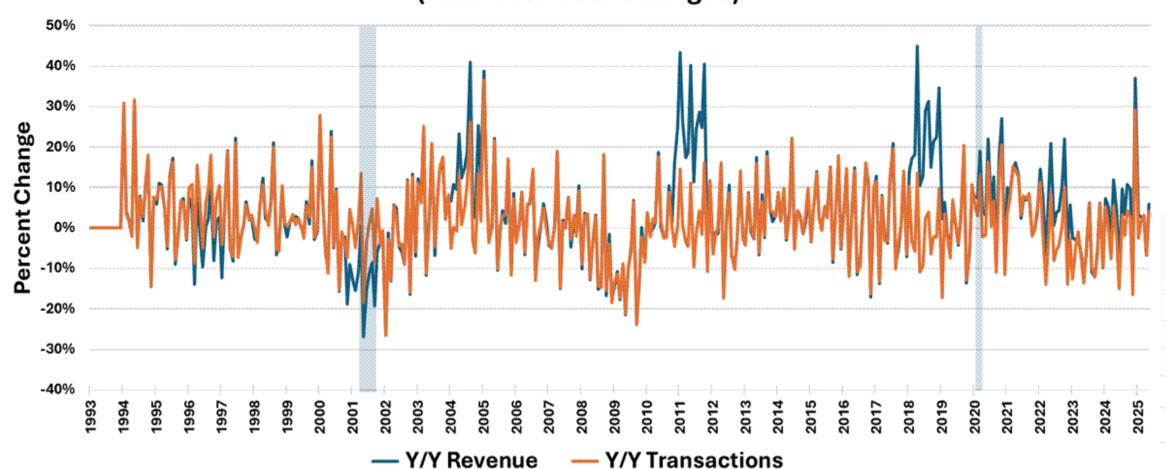
#### **Oregon 4-Year Vehicle Registrations and New Titles**



### Truck traffic cooling but not frozen

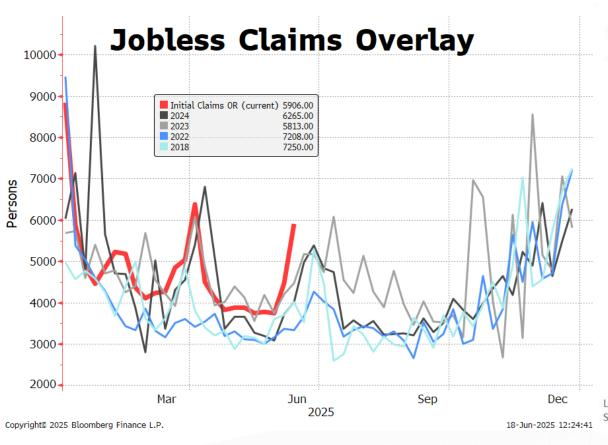






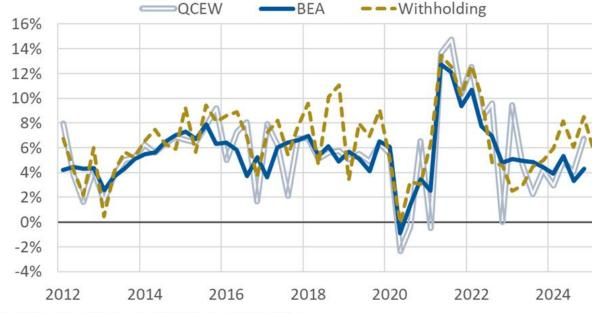
### Oregon labor conditions look stable, for now





#### **Oregon Wage Growth**

Year-over-year percent change



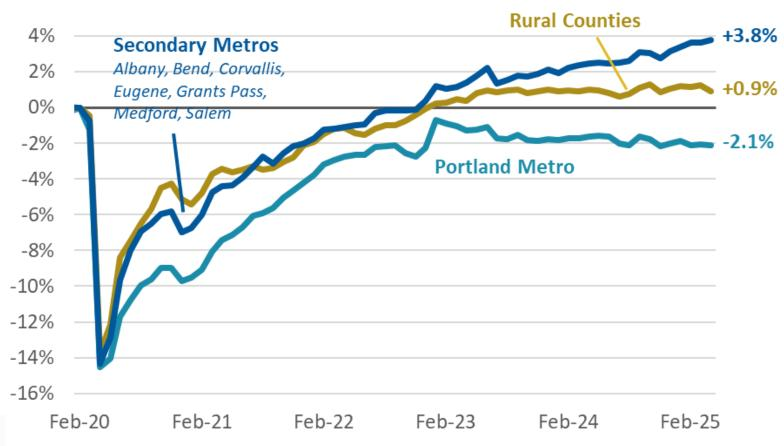
Latest Withholding 2025q1, Latest BEA 2024q4 and QCEW 2024q4 Source: BEA, Oregon Employment Dept, Oregon Dept of Revenue, Oregon Office of Economic Analysis

## Secondary Metros drive job creation



#### **Oregon Employment: Urban and Rural**

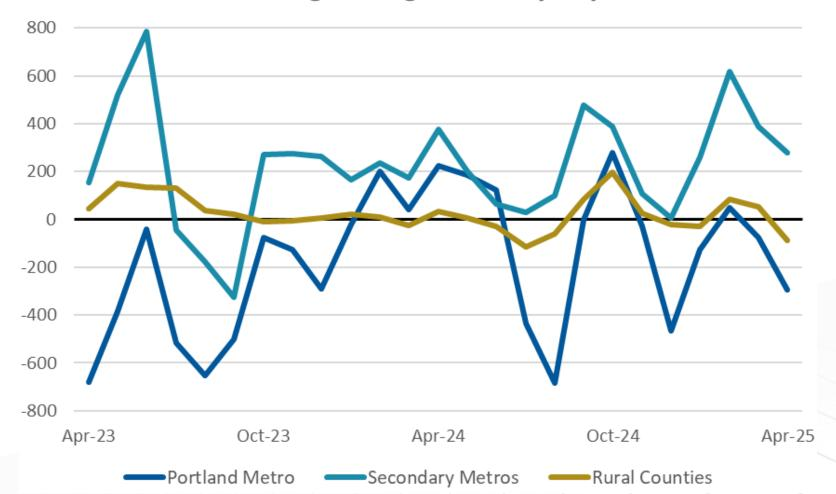
Percent change from February 2020



### Secondary Metros drive job creation



#### 3 Month Moving Average Monthly Payroll Gains

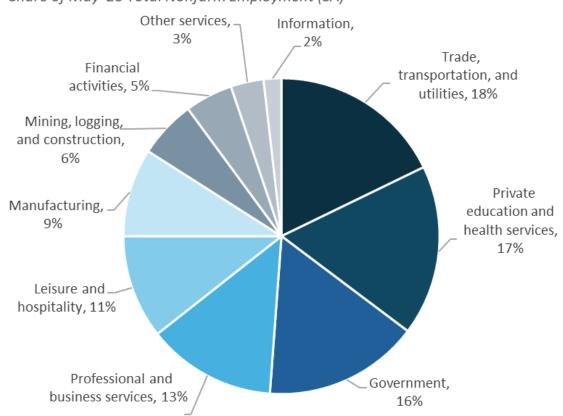


### Job growth concentrated in service sector



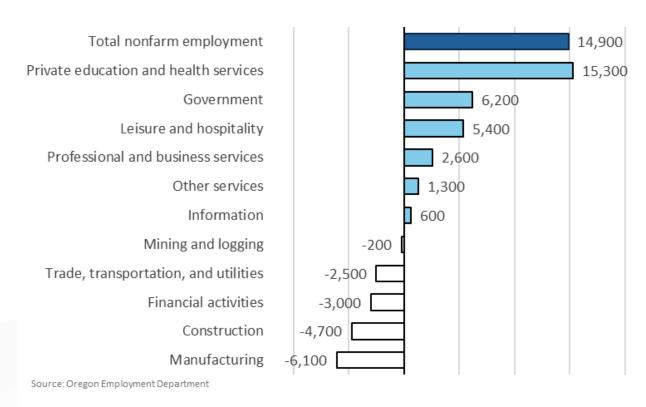
#### **Industry Share in Oregon**

Share of May '25 Total Nonfarm Employment (SA)



#### Oregon Net Employment Change by Industry

May 2024 to May 2025, Seasonally Adjusted

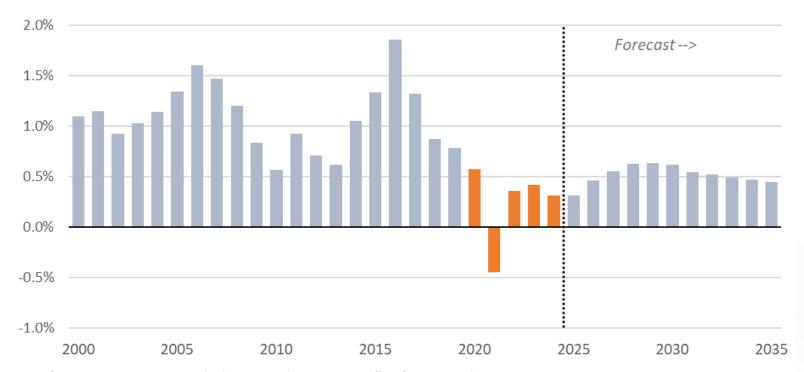


# Longer-term outlook depends on demographic trend



#### **Oregon Population Growth**

Annual change in total state population History/Forecast and PSU Estimates



Population growth for Oregon has been revised lower

Forecast – based on PSU's estimates

 Population expected to grow by average of 0.5% through 2035.

### Contact Information

Carl Riccadonna, Chief Economist 971-446-1364 carl.riccadonna@das.oregon.gov



DAS Office of Economic Analysis website