
#### Enterprise Zone Transparency Study

ELLEN HARPEL

SENATE COMMITTEE
ON FINANCE AND REVENUE



APRIL 2, 2025



#### Study purpose

House Bill 2009, passed in 2023, required a study to:

- Compare actual and statutorily required transparency for enterprise zone (EZ) agreements
- Consider information that should be included in public reports to enable evaluation of outcomes

Business Oregon, in consultation with the Legislative Revenue Office, was directed to conduct the study.

Smart Incentives, under contract with Business Oregon, completed the study in September 2024.

### Context for studying EZ transparency

The standard enterprise zone (SEZ) and long-term rural enterprise zone (LRZ) programs are governed by different program rules.

The EZ statute builds in flexibility to allow for local variation.

Agreements refer to written LRZ agreements and extended 4-5 year SEZ agreements between a zone sponsor and business firm.

Business Oregon and the Department of Revenue share administrative responsibility for EZs.

Oregon's Open Data Portal is a primary source for EZ outcome data but is not the only state or local EZ transparency resource.

#### Findings -Agreements

The actual transparency of individual SEZ and LRZ agreements have exceeded statutory requirements, but these requirements were limited prior to HB 2009.

Two differences in actual agreement transparency across EZs are:

- the process by which agreements are executed with a business, which is decided by the local governments that sponsor the zone
- the process through which additional local conditions may be imposed on the business

The main difference in actual transparency between SEZ and LRZ agreements is that the LRZ abatement agreements require a local government resolution.

#### Findings - Outcomes

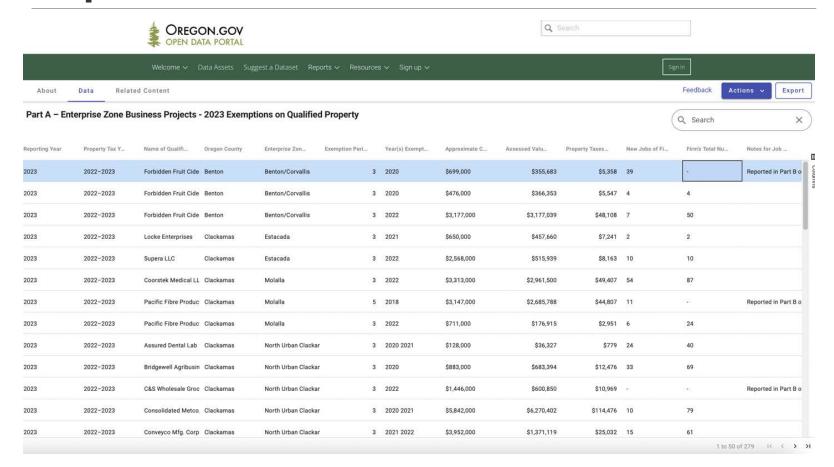
Substantial outcome information for SEZs is available on the Open Data Portal.

Significantly less information is available for LRZs, though the current reporting complies with the LRZ statute.

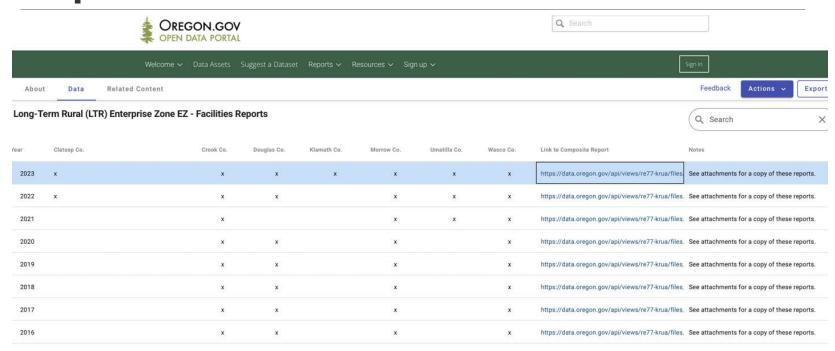
Stakeholders indicated a desire for more plain language summary reports to understand outcomes.

- Less interest in more data points via resources like the Open Data Portal
- Many state and local resources provide data about EZ activity, but there is no place where people can see all the pieces of the puzzle to understand performance

# SEZ information on the Open Data Portal



## LRZ information on the Open Data Portal



# Transparency for EZ activity and outcomes

State Resources	Local Resources
Open Data Portal	County property tax reports (SAL)
Biennial Tax Expenditure Reports	GASB 77 statements
Oregon Transparency website (links to other sources)	Local zone or economic development reports,
Business Oregon website (transparency reporting link on EZ	presentations, meetings (not formalized EZ reporting)
landing page)	Urban EZ reports to Oregon
Business Oregon incentives reports (multiple on EZs)	Legislature (every 4 years)
DOR Property Tax Statistics	

Source: Enterprise Zone Transparency Study, figure 6, p. 14.

# Three options to enhance EZ transparency



Improve LRZ transparency by posting agreements and providing more project data on the Open Data Portal



Establish a schedule for issuing summary reports or evaluations of EZ use and outcomes



Clarify Department of Revenue and Business Oregon roles and responsibilities with respect to transparency

Business Oregon has taken the lead on transparency in practice

Allow relevant property tax information to be disclosed to Business Oregon by DOR for transparency and evaluation purposes

Streamline the data reporting process to ease reporting burden while improving data quality and consistency

#### Contact

Ellen Harpel Founder, Smart Incentives

ellen@smartincentives.org

http://www.smartincentives.org/

https://www.linkedin.com/in/ellenharpel/

571-212-3397