Oregon's Bottle Bill: A Cooperative Approach

How Oregon's Most Prominent Public-Private-Partnership Delivers Outstanding Recycling Outcomes

Oregon Beverage Recycling Cooperative



Bottle Bill: A Brief History



Oregon leading the way in beverage industry stewardship

1971 5¢ deposit "aspirational and not prescriptive"

2010

BottleDrop Redemption Center introduced **2017** Increase to 10¢ deposit First Express site opens **2020** Dealer Redemption Center program begins

OBRC created – privately run



Reusable bottle planning begins

2018

Container expansion, huge increase in volume Reusable program launches

Three "Eras" of Consumer Experience



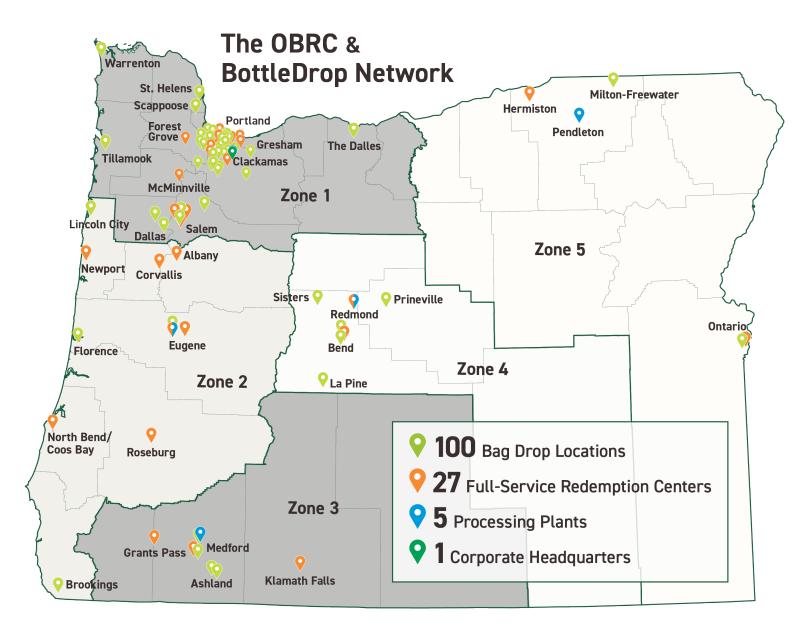
<u>1971 – 1995: Hand Count Era</u>

<u> 1996 – 2010: RVM Era</u>



2010 – Present: BottleDrop Era









Green Bags

The easy self-serve account program

- Gear up. Customers enroll, get card and tags at kiosk, and buy bags at store
- **Tag & fill it.** Place coded BottleDrop tag on bags and fill with redeemable containers
- **Drop it.** Place bag through secure drop door
- Track it. Check account balance and bag history online or with our mobile app











PIUS

STOR

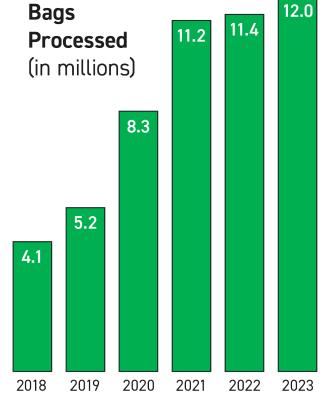


Bag Volume



Increasing convenience and access for Oregonians

- 1.1 million+ BottleDrop Account Holders
- Bag volume has nearly tripled since 2018





Blue Bags



Redeem yourself, support your cause

- Non-profits:
 - Enroll as fundraisers
 - Distribute Blue Bags
 - Drop full bags at a BottleDrop
 - Collect a check
- More than 6,500 nonprofits raise over \$5 million each year to support community efforts across Oregon.
- Over \$33 million raised to date.





\$5.56m

BottleDrop[®]

Give

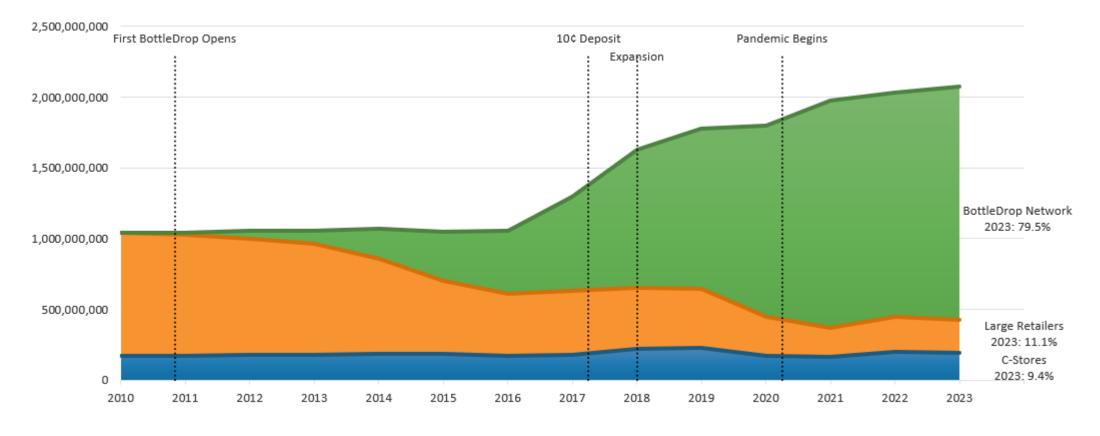
raised for nonprofits (2024)

613k

Blue Bags processed

6,732 participating nonprofits across Oregon*

Container Returns by Location



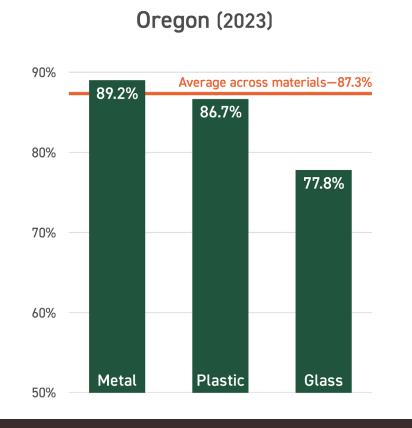
BottleDrop Network Large Retailers C-Stores

)BR(

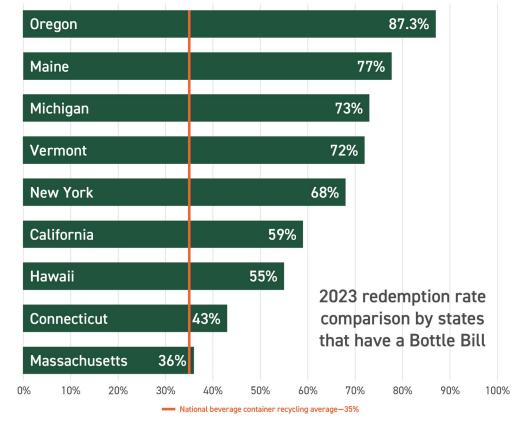
A System that Gets Results



Redemption rates in Oregon and nationally



100%



Why Have a Bottle Bill?



Prevent litter, boost recovery rates, improve quality of recyclables

WE GET A LOT MORE BACK

Around **88%** of beverages sold in Oregon are redeemable, and the redemption rate is regularly between **80-90%**. Nationally, the beverage container recycling average is around 35%.



CLEANER MATERIAL MEANS BETTER RECYCLING

Beverage containers have their own recycling pathway in Oregon, making them cleaner and easier to recycle. Unlike curbside, this means they can **remain Grade-A materials** and be recycled into food-grade packaging again.

WE KEEP THINGS CLOSE TO HOME

Not all recycling is the same. While there are plenty of stories about recyclable material being shipped overseas or ending up in a landfill, because of our Bottle Bill and OBRC's system, Oregonians can have confidence that:



Our beverage containers ARE being recycled.



Glass and plastic are recycled right here in Oregon.



Oregon

U.S. Average

All recycling takes place in the U.S.



2025 OBRC Priorities







Oregon beverage industry: producer responsibility in action

- Implementation of our strategic communications and community engagement plans
- Working with industry partners and other stakeholders on carefully tailored modernizations to Oregon's Bottle Bill that help to address the needs of today and protect Oregon's Bottle Bill for the long term
- Continue with strategic expansion and efficiency gains across the state with a focus on access to bag drop locations and installation of state-of-theart technology



Thank you.

Learn more at obrc.com and bottledrop.com.

Oregon Beverage Recycling Cooperative

