

Joint Committee on Ways and Means General Government Subcommittee

2023-25 Budget Presentation Legislative Counsel Committee

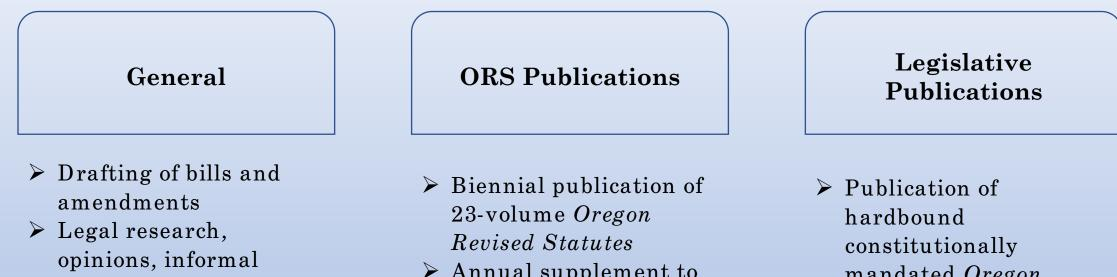
> Dexter A. Johnson Legislative Counsel April 26, 2023

Mission Statement

Overseen by the Legislative Counsel Committee, the Office of the Legislative Counsel provides legal and publication services to the Legislative Assembly and its members and other agencies of state government. The office drafts measures and amendments for legislators, legislative committees and state agencies; provides legal advice to legislators and legislative committees; reviews state agency rules for legal sufficiency; prepares indexes and tables for legislative publications; and edits, publishes, sells and distributes the <u>Oregon Revised Statutes</u>, the official bound session laws and other print and electronic publications.



Agency Programs



Administrative rule review

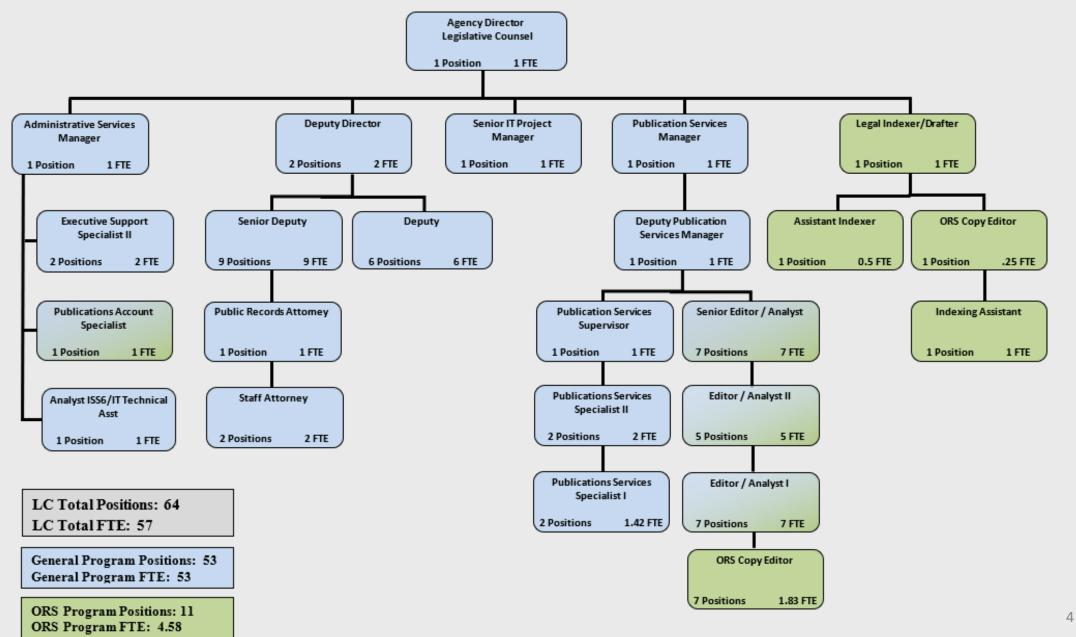
advice

- Annual supplement to reflect short session work
- Five specialty publications

constitutionally mandated Oregon Laws, the official record of legislative enactments



2021-23 Organizational Structure



Work Order Statistics

		2) (a	2021-23 Biennium (as of March 23, 2023)				
Requ	otal uests eived	Drafts Received	Amendments Delivered	(Estimated) Engrossed Measures	(Estimated) Enrolled Measures	Legal Opinions Produced	Legal Research Requests Produced
9,9	994	4,869	1,466*	1,000	800	131	19

*Amendment requests drafted in odd-year regular sessions averages 4,338 (2005-2021)

Drafting Activity of Office of Legislative Counsel 2001-2021										
	2005	2007	2009	2011	2013	2015	2017	2019	2021	
LC Draft Requests Received	3938	4541	3673	5209	3795	4040	5096	5058	4207	
Final Drafts	3651	4016	3406	4867	3584	3805	4872	4881	4083	
Measures Introduced	3141	2920	2782	3021	2679	2799	2829	2768	2519	
Measures Enrolled	914	982	980	807	854	921	811	760	717	
Amendments Drafted	4202	4365	4413	3629	3941	4106	3781	3420	2980	
Opinions Drafted	133	176	243	193	152	388	399	287	219	
Research Requests Drafted	75	43	59	27	14	34	31	15	12	

Legislative Counsel Work Orders 2017, 2019, 2021

							2017	2019	2021
6000									
				Drafts			4,872	4,881	4,083
				Introduced M	easures		2,829	2,768	2,519
				LC Drafts Pri	nted for Int	roduction (%)	58%	57%	62%
5000				Amendments			3,781	3,420	2,980
				Printed Engro	ossings		1,009	1,016	872
				Measures Prin	nted Enrolle	ed	811	760	717
				LC Drafts En	rolled (%)		16%	16%	18%
4000				Corresponden	ce		407	345	363
			-	Open Governi	ment Impac	t Statements		133	115
				Opinions and	Research R	equests	430	302	231
3000				Total Work O	rders:		14,139	13,625	11,880
2000									
2000									
1000									
1000					_				
0									
	Drafts	Introduced	Amendments	Printed	Measures	Correspondence	e OGIS	Opi	nions
		Measures		Engrossings Pr	rinted Enrolle	a			

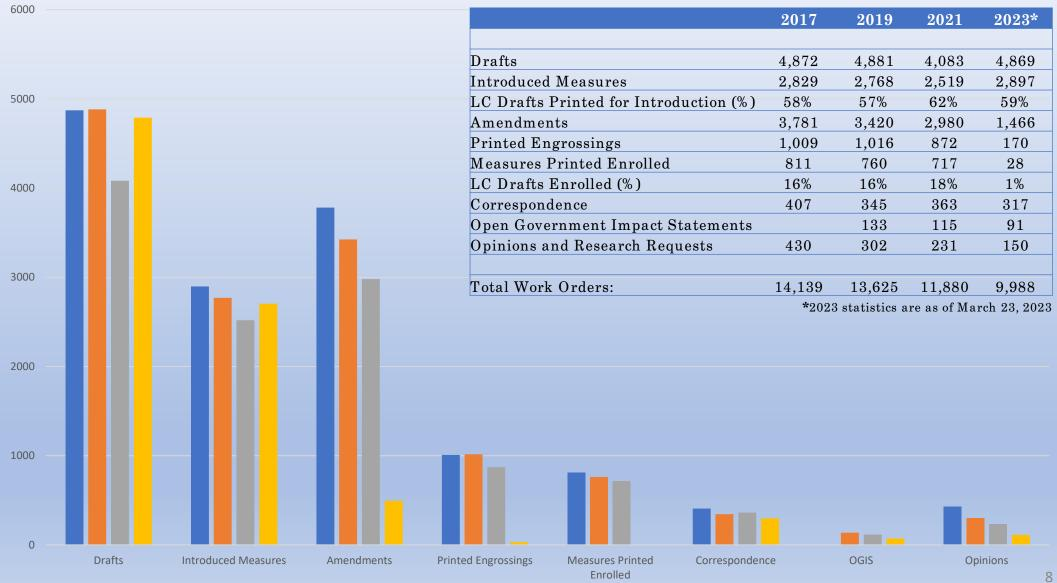
^{2017 2019 2021}

Legislative Counsel Work Orders 2018, 2020, 2022

1000 -					2018	2020	2022
900 -				Drafts	396	404	401
				Introduced Measures	259	283	275
				LC Drafts Printed for Introduction (%)	65%	70%	69%
800 -				Amendments	919	908	671
				Printed Engrossings	187	175	181
700 -				Measures Printed Enrolled	141	6	127
				LC Drafts Enrolled (%)	36%	1%	32%
				Correspondence	34	58	18
600				Open Government Impact Statements	22	32	15
500				Total Work Orders:	1,958	1,866	1,688
500							
400 -							
300 -							
500							
200 -							
4.00							
100 -							
0 -							
	Drafts	Introduced	Amendments	Printed Measures Correspondence	OGIS		
		Measures		Engrossings Printed Enrolled			
							7

²⁰¹⁸ 2020 2022

Legislative Counsel Work Orders 2017, 2019, 2021, 2023



2017 2019 2021 2023

Key Performance Measures

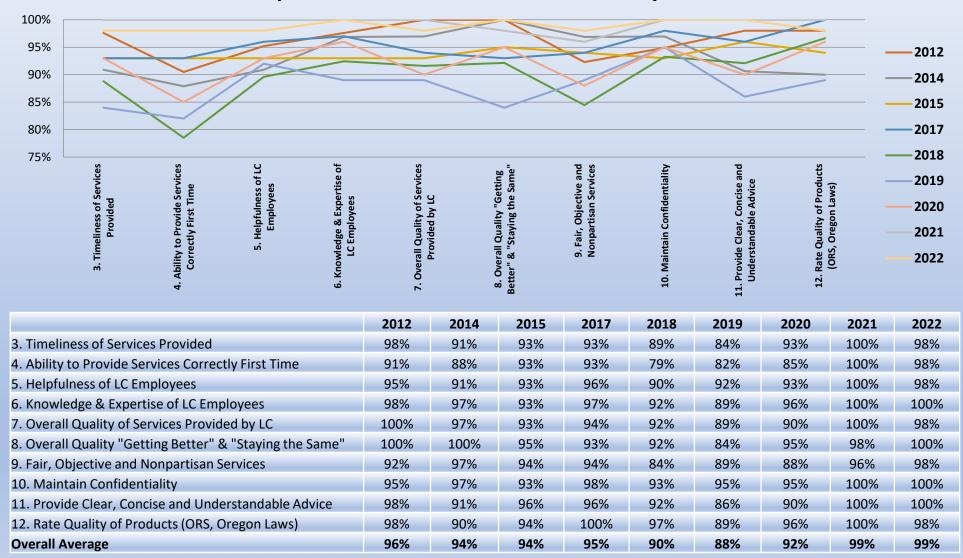
99 percent of 2022 respondents rated LC as good or excellent overall in KPM categories

	2022 Approved Key Performance Measures						
KPM #	Approved Key Performance Measures	2022 Target Results					
1	Customer Service - Rating as "good" or "excellent": overall, timeliness, accuracy, helpfulness, and expertise. Target percentage: 90% Achieved percentage: 98%	Met					
2	Nonpartisanship - LC's ability to provide services on a fair, objective and nonpartisan basis rated as "good" or "excellent". Target percentage: 90% Achieved percentage: 98%	Met					
3	Confidentiality - LC's ability to provide confidential services rated as "good" or "excellent". Target percentage: 100% Achieved percentage: 100%	Met					
4	Quality of Legislative Publications - LC's publications rated as "good" or "excellent". Target percentage: 100 % Achieved percentage: 98%	Not Met					
5	Quality of Legal Advice - LCs quality of legal advice rated as "good" or "excellent" Target percentage: 95% Achieved percentage: 100%	Met					
6	Gold Star Certificate - Number of years out of the last four that LC has earned the State Controller's Division Gold Star Certificate. Target: 5 years Achieved: 5 years	Met					



Historical KPM Results

Comparison of 2012-2022 Customer Survey Results



2023-25 Proposed KPM

2023-25 Proposed Key Performance Measure

 $N_{ew} > Extend$ customer satisfaction survey to agencies

> Agencies are significant user of LC drafting services

Goal is to increase survey participation



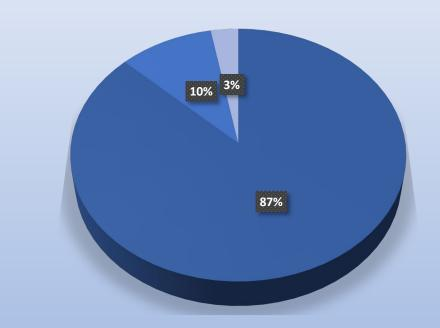
Goals & Challenges

- Provide high quality, objective, nonpartisan legal services
- Provide these services in high-volume, rapid response timeframe
- Retain and recruit highly skilled staff
- Develop and deploy upgrades in technology



Funding Types

2023-25 Current Service Level by Fund Type



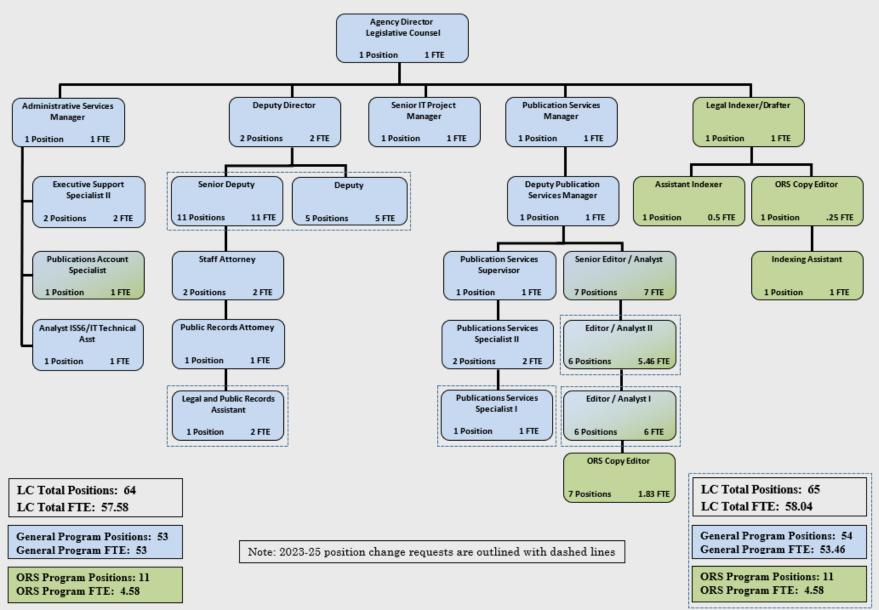
General Fund \$19,828,459
Other Funds Limited \$2,275,376
Other Funds Nonlimited \$657,294



2023-25 Policy Option Package Request

Agency Priority	Narrative Title	2023-25 General Fund Request	2023-25 Other Funds Ltd Request	2023-25 Other Funds Non-Ltd Request	Permanent or One-Time?	Comments/Description
1	Professionalizes Legal Positions; Establishes Legal Position	\$556,257			Permanent	Reclassifies two Deputy positions to Senior Deputy; creates one Deputy position
2	Establishes Publication Services Position	\$103,960			Permanent	Creates Editor/Analyst II (11 months for AY25)
3	Increases OF Non-Ltd Expenditure Limitation for ORS Program			\$39,025	Permanent	Covers anticipated ORS expense increases
4	Increases OF Non-Ltd Expenditure Limitation for Legislative Publications			\$ 2,501	Permanent	Covers anticipated Oregon Laws expense increases
5	Changes Funding Source for Publication Services Positions		\$		Permanent	Moves OF LTD position funding from ORS to Drafting Services
6	Reclassifies Publication Services Position				Permanent	Changes Editor/Analyst I to Legal and Public Records Assistant
7	Eliminates Publication Services Position	\$(150,453)			Permanent	Eliminates Publications Services Specialist I position
	AY23 Reversion Savings	\$(509,764)			One-Time Savings	GF costs for AY25 can be covered with anticipated AY23 one-time savings
Total		\$	\$	\$41,526		

2023-25 CSL Organizational Structure with Proposed Changes





Legislative Counsel Committee 900 Court St NE, S101 Salem, OR 97301 503.986.1243 www.oregonlegislature.gov/lc

