

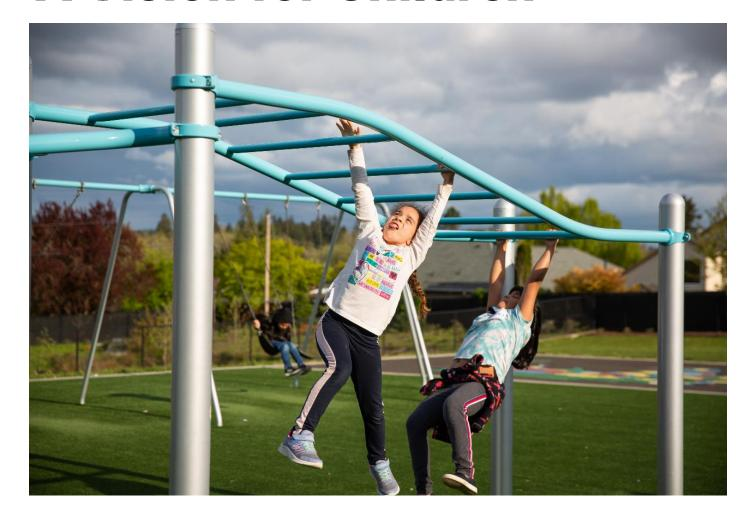


Early Childhood and Human Services Committee

February 13, 2022

childinst.org

A Vision for Children

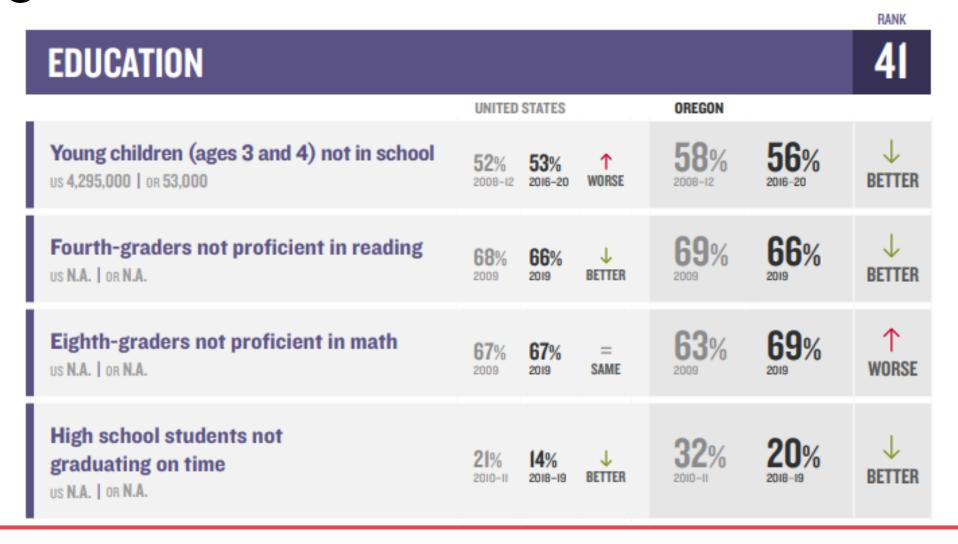


Close your eyes and think about a child you love...

... what do you want the world to look like for them?



Oregon Kids Count Data: Education





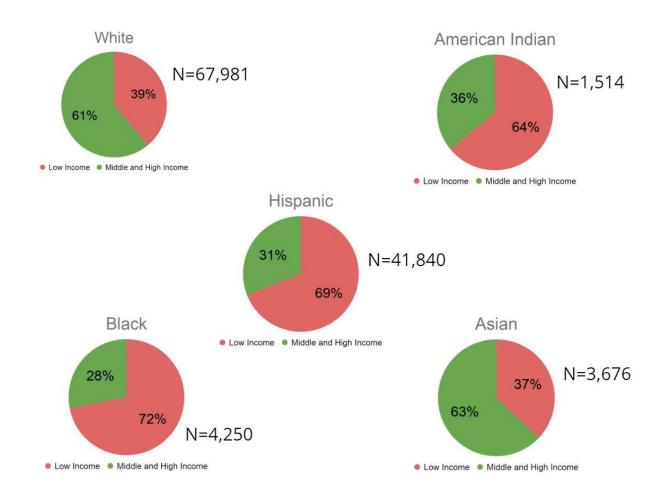
Oregon Kids Count Data: Health

HEALTH					12
	UNITED STATES	UNITED STATES		OREGON	
Low birth-weight babies us 297,604 or 2,600	8.1% 8.2% 2020	↑ WORSE	6.3%	6.5%	↑ WORSE
Children without health insurance us 4,017,000 or 32,000	8% 5% 2008-12 2016-20	↓ BETTER	9%	4 % 2016-20	↓ BETTER
Child and teen deaths per 100,000 us 21,430 or 229	26 28 2010 2020	↑ WORSE	21	25	↑ WORSE
Children and teens (ages 10 to 17) who are overweight or obese us N.A. OR N.A.	31% 32% 2016-17 2019-20	↑ WORSE	22 % 2016-17	32 % 2019-20	↑ WORSE



DANK

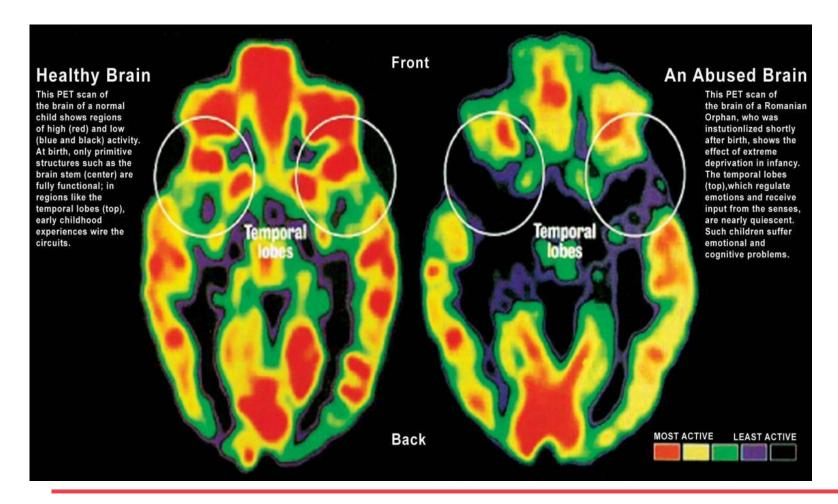
Status of Children: Poverty & Disproportionality



There are disproportionately high rates of children of color living in poverty.



Neuroscience tells us...



"In high doses, [stress] affects brain development, the immune system, hormonal systems, and even the way our DNA is read and transcribed. Folks who are exposed in very high doses have triple the lifetime risk of heart disease and lung cancer and a 20 year difference in life expectancy."

-Dr. Nadine Burke-Harris



Thought and Feeling

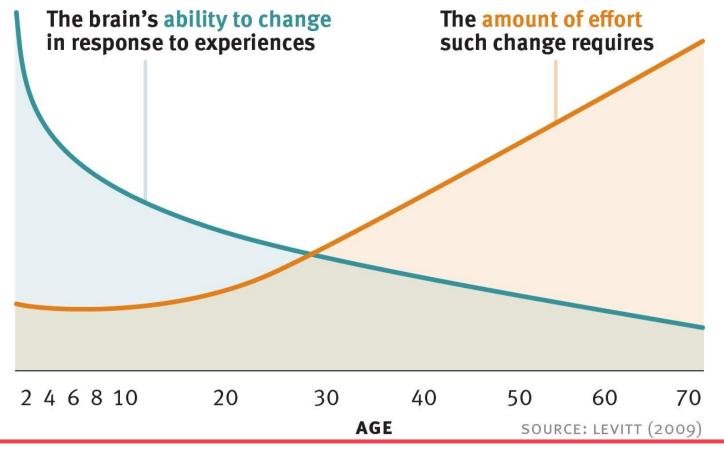
"Thought and feeling are absolutely intermingled in the brain, and so there are no areas of the brain that are exclusively dedicated to one and not the other. There's a lot of interconnectivity. When a child, for example, is subjected to adversity, and the adversity gets under the skin, it will impair cognitive function in addition to producing emotional difficulties. These are intimately interwoven in the brain."

Richard Davidson



Brain Development is Easier When Kids are Younger

The younger children are, the more adaptive their brain is.



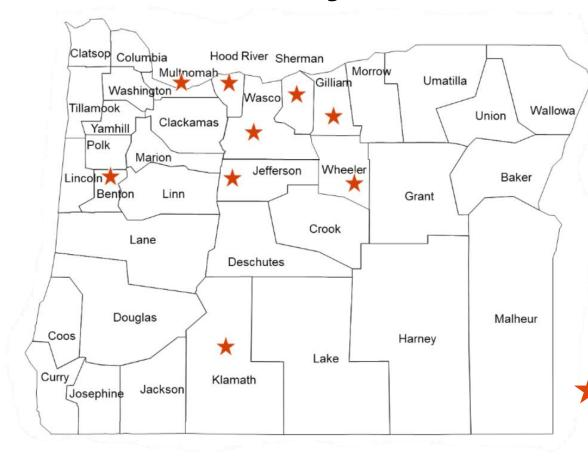


What about access to services?





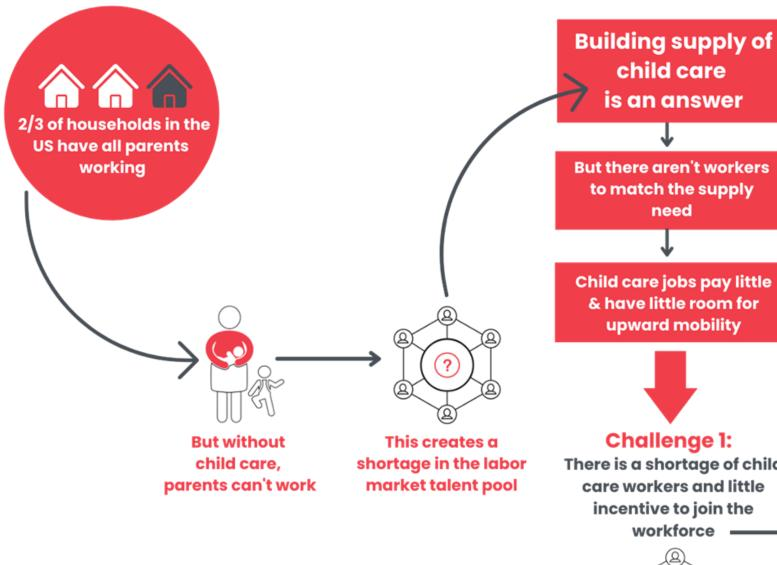
Status of Early Childhood – Access to Services



- For 0-2 year olds, every county is a child care desert.
- For 3-5 year olds, only 9 counties are NOT a child care desert.

NOT a child care desert for 3-5 year olds







Challenge 2:

A facilities shortage also means a shortage of supply

But demand outpaces supply

Leaving a gaping hole in child care services & programs



You are part of the solution

Challenge 1:

need

There is a shortage of child care workers and little incentive to join the workforce



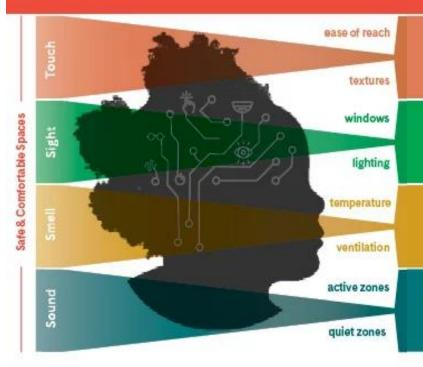




Facility architecture impacts brain architecture.

How can we ensure that the learning environment stimulates brain development?

Early childhood facilities support brain development



Does the space promote independence?

Can children see out of the windows?

Does the air quality create comfort?

Are active zones separate from quiet zones?



Sharing a mission of change



Learn more: www.iff.org | 866-629-0060 Learning spaces: iff.org/learningspaces Our research: iff.org/research



"High-Quality" in Pre-K is Well Researched

- Decades (4+) of research shows quality must come first
 - Abecedarian, Perry Pre-K, and Chicago Child-Parent Centers: 1970s today
 - Abbott (New Jersey) 1999 today
- "Cautionary tales" also demonstrate need for focus on quality
 - Tennessee Voluntary Pre-K
 - National Institute of Early Education Research (NIEER) Metaanalysis





"High-Quality" in Pre-K is Well Researched

- Both success stories and cautionary tales demonstrate clear lessons for program design
 - Teacher qualifications
 - Teacher/child ratios and class size
 - Dosage
 - Curriculum
 - Professional Development
 - Support for Dual Language Learners
 - Differentiated Support for Children
 - Family Engagement
 - Health Supports
 - Transitions to Kindergarten



High quality preschool













Businesses need care to hire

Additional barriers to hiring





Economic impact

In terms of jobs, 19,019 employees in the child care sector are estimated to support about 5,995 workers in other industries for a total jobs impact of **25,014.**

The \$349 million in employee compensation and proprietors' earnings generated directly within the child care industry is estimated to support about \$206.9 million in additional earnings across the state for a total earnings impact of \$556 million.

\$496 million in direct revenue generated within the market-based child care industry



Child care sector is an employer, too

12,220= Number of people working in Early Learning & Care in Oregon

\$12.46 = 2019 Median Hourly Wage for a child care worker in Oregon

A skilled workforce = improves outcomes for children and retention of staff

-116k = Child care jobs lost nationally since Feb 2020

89%= Percentage of child care jobs today compared to Feb 2020





Workforce

We need:

- Training
- Wages & Incentives
- Pathways
- Remove barriers

One in every 110 U.S. workers – and one in every 55 working women – makes a living in early childhood education and care (US Department of Treasury).



Oregon can make progress





Thank you!

Kali Thorne Ladd **Chief Executive Officer** kali@childinst.org

Visit **childinst.org** to get our latest news in your inbox!

Connect with us on social media











