Portland State UNIVERSITY

House Higher Education Committee February 2, 2023


Kierra Wing, ASPSU President





Who is PSU? We are Oregon's Urban Research University.

- Founded in 1946
- Veteran Serving
- 4-year College in 1955
- 75 Years Young





2



Who is PSU? We are Oregon.

ENROLLMENT

Undergraduate: 17,237 Graduate: 4,777 Women: 12,712 Men: 9,010 Non-Binary: 215 Unknown Gender: 77

Full-time: 62%


Part-time: 38%

Student to faculty ratio: 19:1

Students from Portland metro area: 61%

Students from Oregon: 80.2%

International Students: 5.6%



¢

Who is PSU? We are diverse.

White: 50.2% BIPOC: 39.4% Latino: 18% Asian: 9.1% Black or African American: 4.3% Native American: 1.3% Multi-Ethnic: 6.1% Native Hawaiian/Pacific Islander: 0.5% Other: 4.9%

First Generation Students: 47.4% BIPOC First-year students: 58.2% Students with Children: 25%



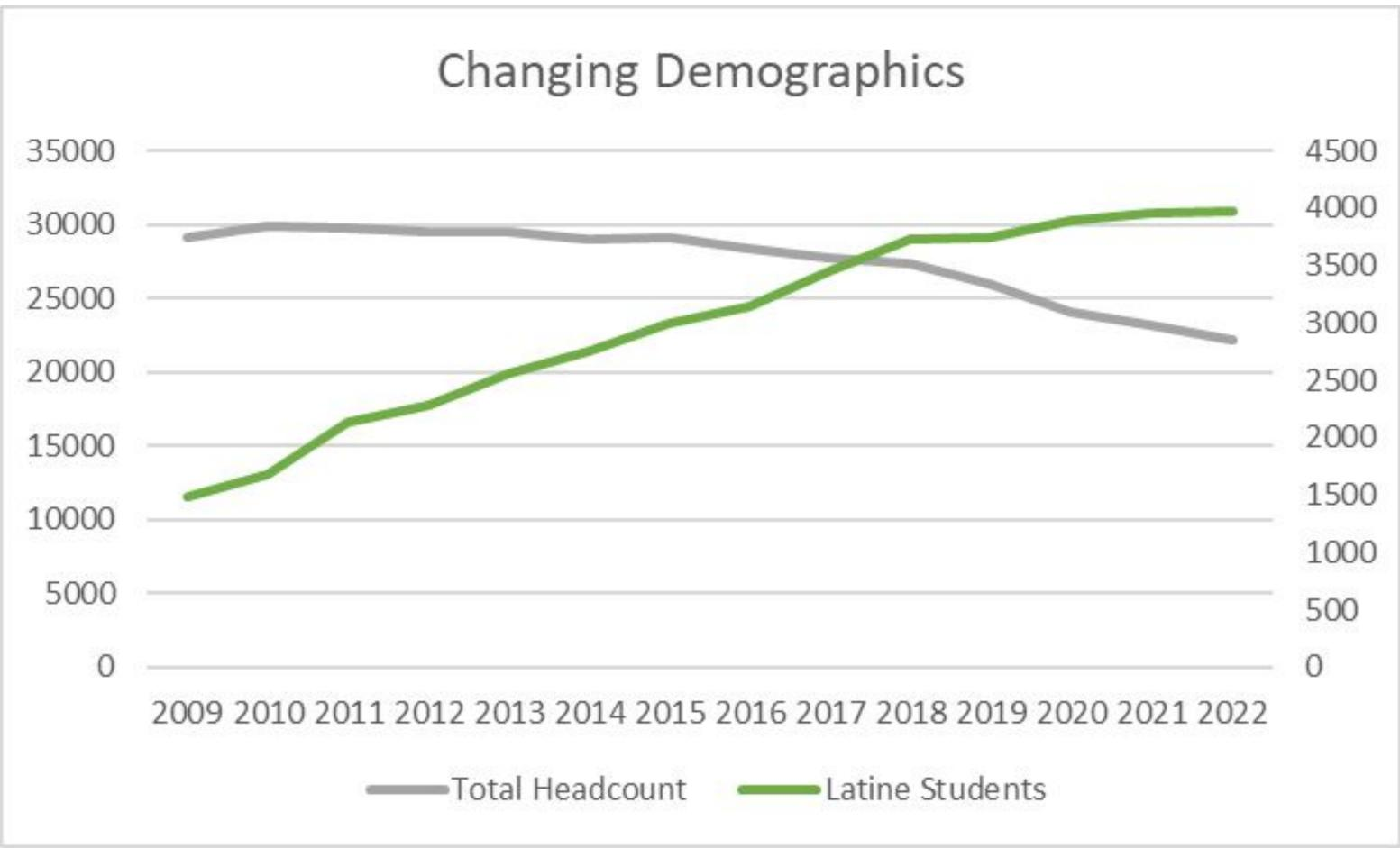


Who is PSU? We are change.

In 2009 White students - 19,000 Non-white - 5,258 International - 1,769

In 2022 White students - 11,085 Non-white students - 8,626 International - 1,220

AANAPISI status in 2022 Emerging HSI status in 2021







Who is PSU? We strive to be affordable.

FULL-TIME TUITION AND FEES (2022-2023)

\$9,602 resident undergraduate (15 credits/term)

Financial Aid Students receiving financial aid: 61% Average dollar amount: \$14,053 Pell grants: 30% Loans: 38% Grants and scholarships: 39% Other: 29% \$3.3 million in student scholarships through the PSU Foundation

Four Years Free | Transfers Finish Free 49.7% of first time, first year students pay no tuition



¢

Who is PSU? We are workforce.

Degrees Awarded (2021-2022) Certificates: 471 Bachelor's: 4,242 Master's: 1,525 Doctoral: 104 Total: 6,342 Alumni 205,000+ 124,395 reside in Portland metro area

Top Employers

Intel, Daimler, OHSU, Portland Public Schools, City of Portland, Multnomah County











House Higher Education | 2/2/23

Who is PSU? I am PSU!

