

STATEWIDE SURVEY

October - November 2024

~60,000 Oregon Residents Live in Manufactured and Floating Home Communities

Survey Responses: 490



In Consideration and Support for Bill

1860

60,000+ Manufactured & Floating Home Park Residents in Oregon

 Avert a Housing Crisis for Oregon's Seniors and Low-Income Families

 Ensure Fair Resale Values and Market Stability for Manufactured Homes

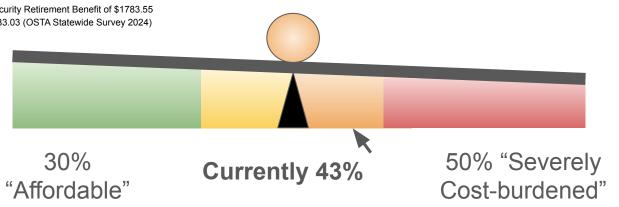
> "I live on a fixed income and by the rent going up every year I will not be able to afford my home and <u>I have nowhere else</u> <u>to go.</u>" - Park Resident

TIPPING POINT



Income Spent on Housing

Based on average Social Security Retirement Benefit of \$1783.55 And average park rent of \$783.03 (OSTA Statewide Survey 2024)



The U.S. Department of Housing and Urban Development (HUD) defines affordable housing as housing where the occupant pays no more than 30%. Households spending more than 50% of their income on housing costs are considered severely cost-burdened.

Future Housing Crisis



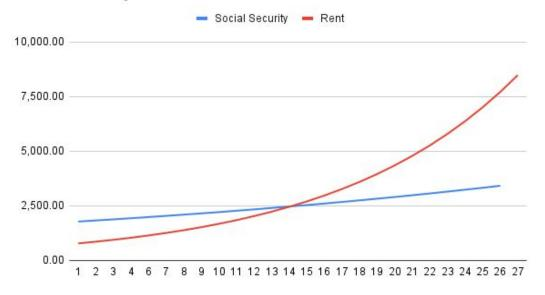
The U.S. Department of Housing and Urban Development (HUD) defines affordable housing as housing where the occupant pays no more than 30%. Households spending more than 50% of their income on housing costs are considered severely cost-burdened.

Avg. Rent

v Avg. Social Security Income

	2.75%	10%
Years S	ocial Security	Rent
1	1,783.55	783.03
2	1,832.60	861.33
3	1,882.99	947.47
4	1,934.78	1,042.21
6	1,987.98	1,146.43
7	2,042.65	1,261.08
8	2,098.83	1,387.19
9	2,156.54	1,525.90
10	2,215.85	1,678.49
11	2,276.78	1,846.34
12	2,339.40	2,030.98
13	2,403.73	2,234.08
14	2,469.83	2,457.48
15	2,537.75	2,703.23

Social Security Increases vs. Rent Increases



Based on current average rent in parks \$783 with 10% annual increase. Average Social Security Retirement income of \$1783.55 wirth average annual increase of 2.75%. Many seniors today receive less than the current average.

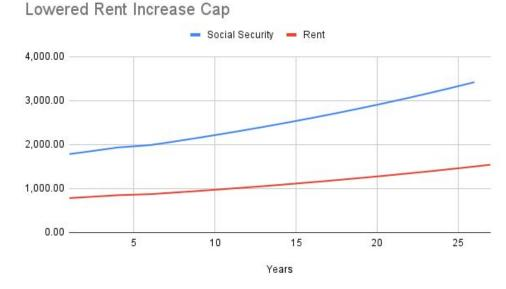




Current 10% Increases vs.

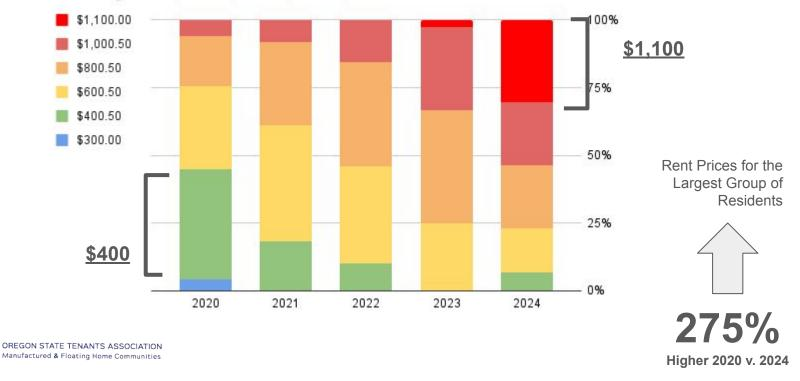
Social Security Increases vs. Rent Increases Social Security - Rent 10,000.00 7,500.00 5,000.00 2,500.00 0.00 1 2 3 4 6 7 8 9 10 11 12 13 14 15 16 17 18 19 20 21 22 23 24 25 26 27

Proposed Lower Increase Cap



"Preventing a crisis is always easier than solving one."

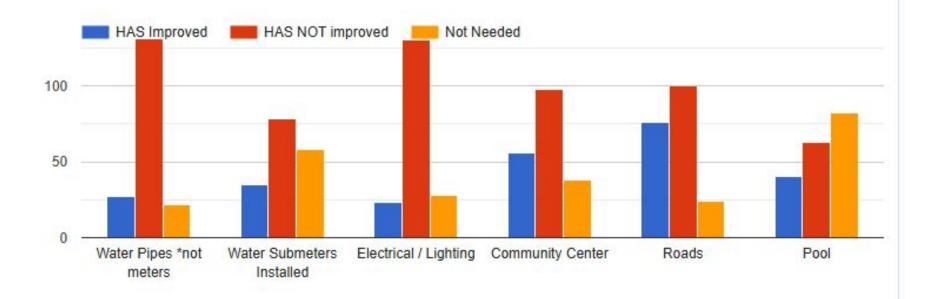
Starting Rent, 2020, 2021, 2022, 2023...



Improvements to your park in the last 5 years



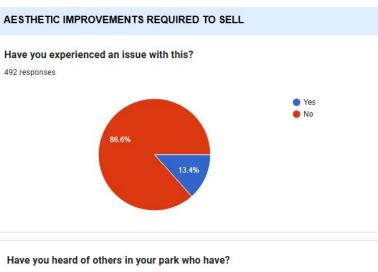
N



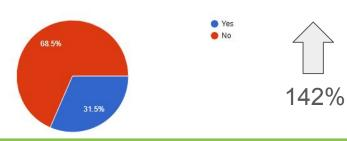
Have higher rents created better conditions?



BARRIERS TO SELLING THEIR HOME



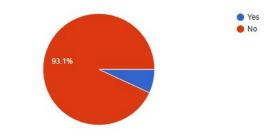
492 responses



INTERIOR INSPECTIONS REQUIRED TO SELL

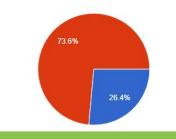
Have you experienced an issue with this?

492 responses



Have you heard of others in your park who have?





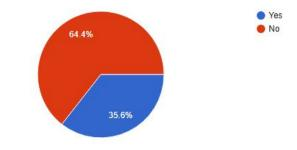


Yes

No

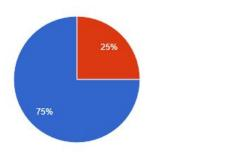


Have you experienced an issue with rent increasing for the buyer? 492 responses



Have you heard of others in your park who have?

492 responses



YesNo



RENT RESET

RENT RESETS: increasing rent up to 25%

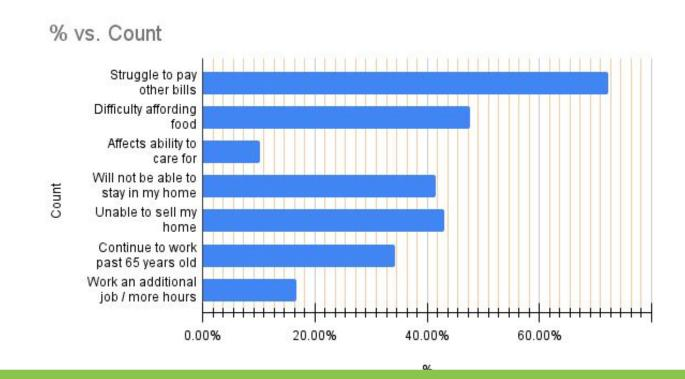
How much, approximately, does the park increase rent for a new buyer? 434 responses





How Rent Increases Affect Oregon Park ResidentsToday





Without taking action now, we are guaranteed a housing crisis for 60,000 Oregon park and marina residents within a few short years



OREGON STATE TENANTS ASSOCIATION

In Consideration and Support for Bill LC 1860

60,000+ Manufactured & Floating Home Park Residents in Oregon