OREGON

900

Eastern Oregon University Portland State University Oregon Institute of Technology Oregon State University Southern Oregon University University of Oregon Western Oregon University





Funding Higher Education in Oregon

Ē

0

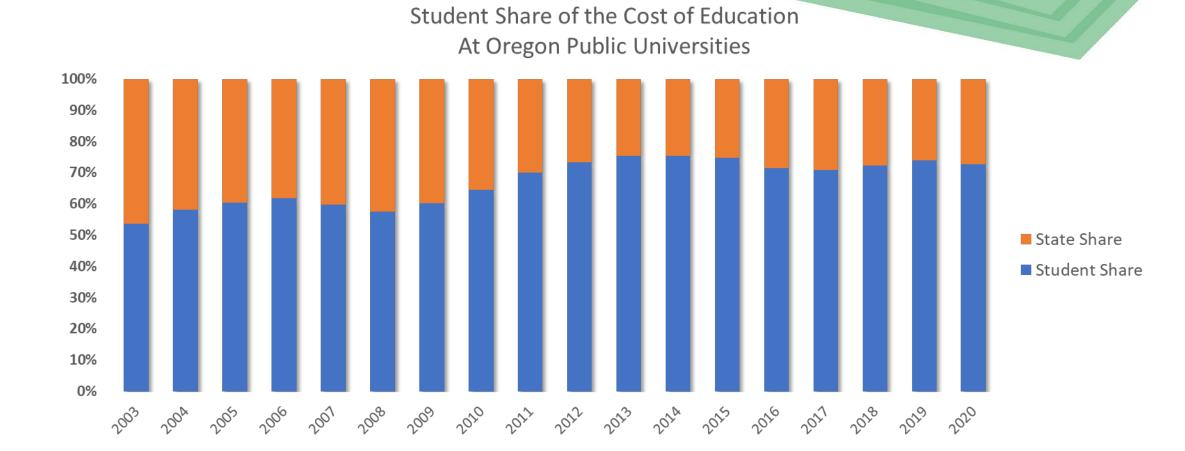
Public Universities House Education Committee June 2021

<u>so</u> U

Orego**n** TECH

Oregon's Public Universities Budget Ask: \$900M







- Research, Economic and Community Impacts
- COVID-19 Impacts and Recovery
- Public University Support Fund
- Sports Lottery
- Capital Construction





Research, Economic & Community Impact









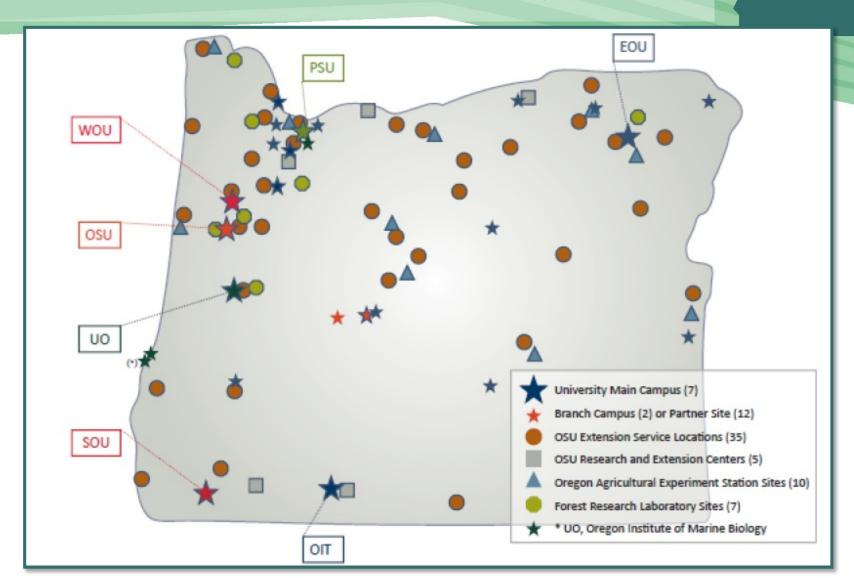








Oregon Public Universities Economic, Research and Community Impact



COVID-19 Impacts and Recovery











S0 U






Federal COVID Aid

900M

Total COVID Impact Public Universities -\$489,009,373

Projected Federal Aid (CARES, CRSSA, ARP) +\$190,306,893 to Institutions +\$149,564,732 to Students

Net Impact to Institutions -\$298,702,480



Public University Support Fund











so U





Invest in students. Invest in Oregon. 900M



The PUSF is the primary source of state funding for operations and services to students. An investment of \$900 million for the 2021-23 biennium will help Oregon's public universities keep tuition for incoming students as low as possible. \$900 million in the PUSF requires just \$14 million more than the Co-Chairs of Ways & Means have proposed.



Monies in the PUSF are distributed through one of the most advanced outcomes based funding formulas in the nation. The funding formula rewards completing underrepresented students and student transfer



The incoming class each year at Oregon's public universities is more diverse than the last. Students often face food insecurity, housing insecurity, gaps in funding for their education, and increased student debt.



Invest \$900 million in the Public University Support Fund (PUSF)

What happens when states cut funding to 900M public institutions and student financial aid?

Cuts in State Funding to Public Institutions lead to:

- Institutional Revenue Declines
 - Doctoral institutions raise alternative revenues like tuition (when possible) and target out-ofstate and international enrollments
- Enrollment Impacts
 - In-State undergraduate enrollment declines
 - Students move from public to for-profit institutions
 - At more selective four-year institutions, out-ofstate enrollment increases
- Graduation and Completion Declines
 - Graduation rates at four-year colleges decline
 - Fewer degrees and certificates awarded across public institutions
 - Statewide bachelor's degree attainment declines

Cuts in State Funding to Financial Aid lead to:

- Enrollment Impacts
 - Impacts vary by program design with cuts to simple and more universal programs likely leading to decreased enrollment
 - Students enroll in less expensive institutions
 - Students may be more likely to enroll out of state
- Persistence and Completion Declines
 - Students are less likely to persist and graduate
 - Students who do graduate may take longer to do so
 - Students with financial need are disproportionately impacted

Source: State Higher Education Executive Officers Association: Public Investment in Higher Education: Research, Strategies, and Policy Implications

Sports Lottery















Sports Lottery: Opportunities and Equity

21-23 Request 1% of Lottery (\$16.5M)



Enrollment Retention Diversity

More than just athletics



12% of Sports Lottery Fund go to Graduate Scholarships

\$845,000 a year
\$00+ Graduate students

Capital Construction















University Capital Projects

Lottery or General Funds Total State Funds Institutional Funds Total Project Cost University Project XI-Q XI-G XI-F WOU* Student Success Center 21,340,000 21,340,000 \$ \$ 22,000,000 Ś. 660,000 OSU-CC* 13,800,000 \$ \$ Student Success Center Ś. 8,800,000 \$ 5,000,000 5,000,000 18,800,000 SOU* Cascade Hall Demolition Ś. 3,500,000 \$ 3,500,000 Ś 3,500,000 Capital Improvement and \$ 80,000,000 \$ Ś 80,000,000 \$ All Renewal Ś Ś Ś 80,000,000 The Gateway Center Reuse 18,000,000 and Extension Ś 45,000,000 \$ Ś 50,000,000 Ś \$ PSU 5.000.000 5,000,000 \$ 73,000,000 Cordley Hall Renovation 61,000,000 \$ 25,000,000 86,000,000 \$ OSU Phase II Ś. Ś 57.000.000 \$ 143,000,000 Inlow Hall Renovation Phase EOU Ś. 17,700,000 \$ 564,900 18,264,900 \$ 564,900 \$ 18,829,800 Heritage Renovation Project \$ 58,500,000 \$ 52,650,000 \$ Ś 5,850,000 Ś 64,350,000 υo 5,850,000 Loso Hall Renovation Phase 27,868,000 \$ 862,000 Ś 28,730,000 EOU 27,006,000 \$ 862,000 SOU Music Hall Renovation 13,650,000 \$ 13,650,000 \$ 13,650,000 S. -Ś Health Sciences Remodel 49,500,000 \$ 742,500 50,242,500 50,242,500 WOU Ś. Learning Resource Center 19,642,500 \$ Rehabilitation \$ 19.035.000 \$ 607,500 Ś 607,500 Ś 20,250,000 OIT New Residence Hall Facility 55,000,000 55,000,000 OIT Ś Ś Reser Stadium West Grandstands 145,000,000 \$ 40,000,000 185,000,000 OSU Ś Ś 3,500,000 \$ \$395,681,000 \$43,626,900 \$ 220,544,400 \$113,000,000 Subtotals 442,807,900 \$ 776,352,300 Ś.

0

0

2

Oregon (ECC)



Thanks for your time!

Questions?

Please contact Dana Richardson, Oregon Council of Presidents richardsond@mail.wou.edu