Oregon Agriculture Overview

May 25, 2021

House Committee on Agriculture and Natural Resources





Protect. Promote. Prosper.

Ensure healthy natural resources, environment, and economy for Oregonians now and in the future through inspection and certification, regulation, and promotion of agriculture and food.

Mission statement



Oregon Farms







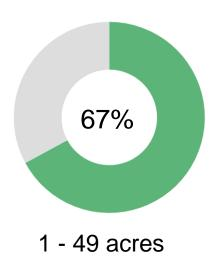


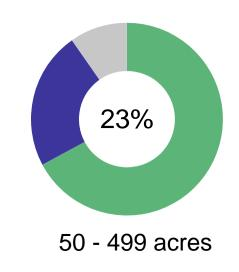


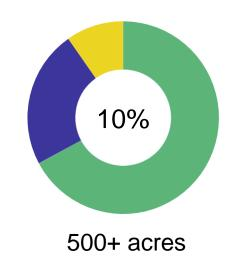




Oregon Farms















Top 20 Commodities



#1 in Production

- Hazelnuts
- Christmas Trees
- Rhubarb
- Potted florist azaleas
- Dungeness Crab
- Crimson Clover Seed
- Orchard grass Seed
- Fescue Seed
- Ryegrass Seed
- Red Clover Seed
- Sugar beet Seed
- White Clover Seed



\$ 5,006,822,000

\$2 Billion in Exports

Oregon exports over \$2 billion in value each year of ag products

\$4.6 Billion in Expenses

Oregon agriculture spends \$4.6 billion on total expense of production

\$19,757 Average Income

Oregon agriculture producers experienced a 14% decline in net income since 2012



86,240 Employed

30% of Oregon farms hire labor outside of owner/operator

\$237 Million Certified Organic Sales

2% of Oregon farms are certified organic

15% Farms Sell Direct

CSA, farm stands, farmers markets support 15% of all Oregon farms

2017 Agriculture Census Data







ODA Program Areas



Food Safety & Animal Health



Natural Resources Programs



Market Access & Certification



Plant Protection & Conservation



Administrative Services





OREGON DEPARTMENT OF AGRICULTURE

