


K-12 School Finance

Welcome to Your State School Fund

Michael Elliott State School Fund Coordinator Oregon Department of Education





Topics

- History of School Funding
- Goals of the School Funding Formula
- Current Revenue
- Components of State School Fund





School Funding pre Measure 5 (1990):

- 60% Local Revenue (property taxes)
- 30% State Revenue (income taxes)
- 10% Federal Revenue



Measure 5

- Passed in 1990
- Capped property tax rate to \$5 per \$1,000 of market value for public education
- Required State to cover any local revenue losses to public education



Measures 47 and 50

- Passed in 1996 and 1997 respectively
- Cut assessed property values
- Capped growth of assessed property values to 3% a year



School Funding post Measures 5, 47, and 50:

- > 30% Local Revenue (property taxes)
- 60% State Revenue (income taxes)
- 10% Federal Revenue

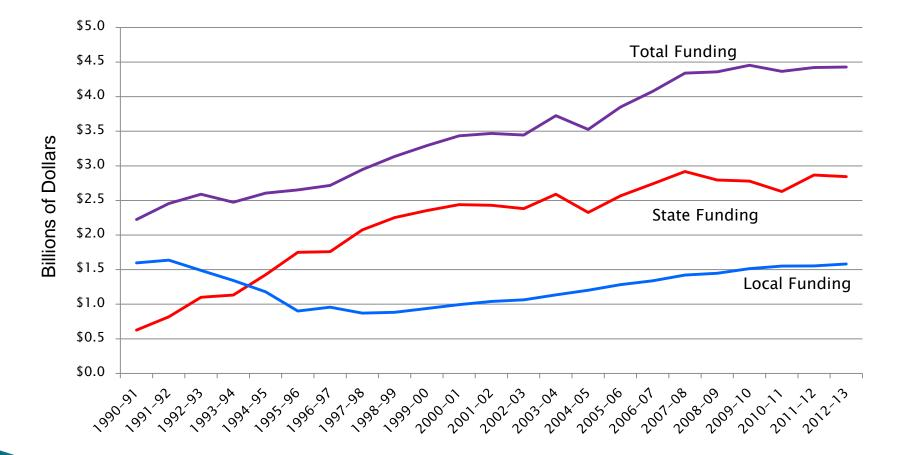


Consequences of Measures 5, 47, and 50:

- Increased volatility of school funding
 - Shifted funding from property to income tax
- Made state primary source of school funding
- Equalized funding across districts



K-12 Formula Funding 1990-91 through 2012-13

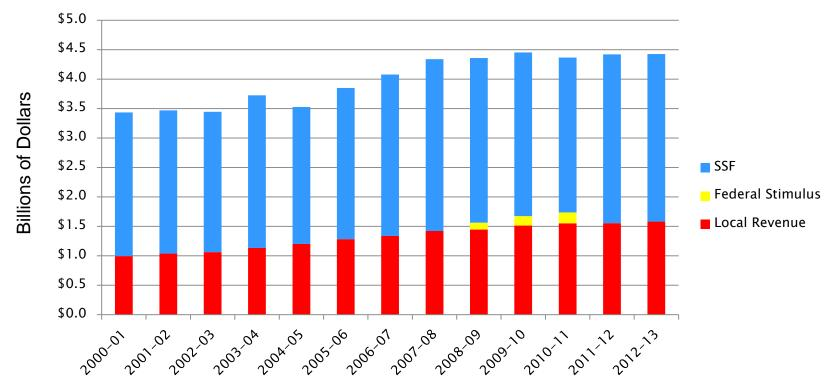


8



K-12 Funding with Federal Stimulus

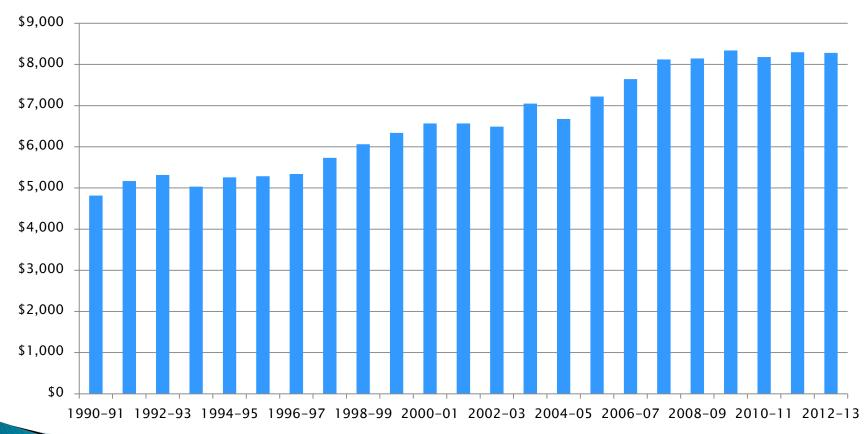
Fiscal Year 2000-01 through 2012-13





Historical Funding

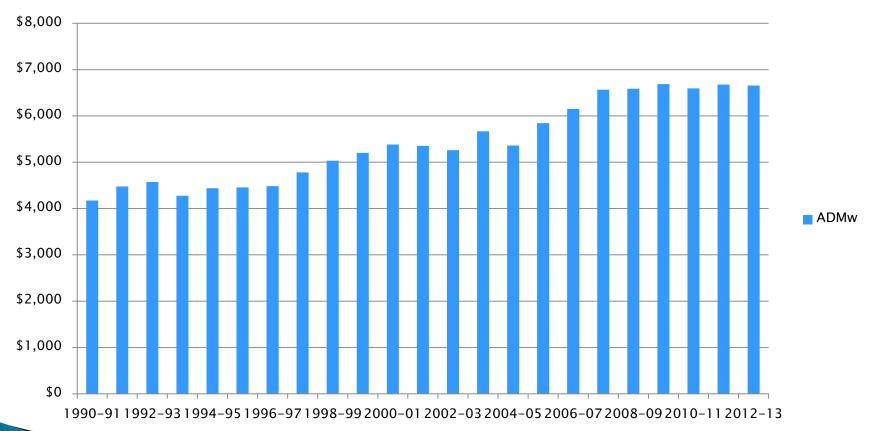
Total K-12 Formula Funding per ADMr





Historical Funding

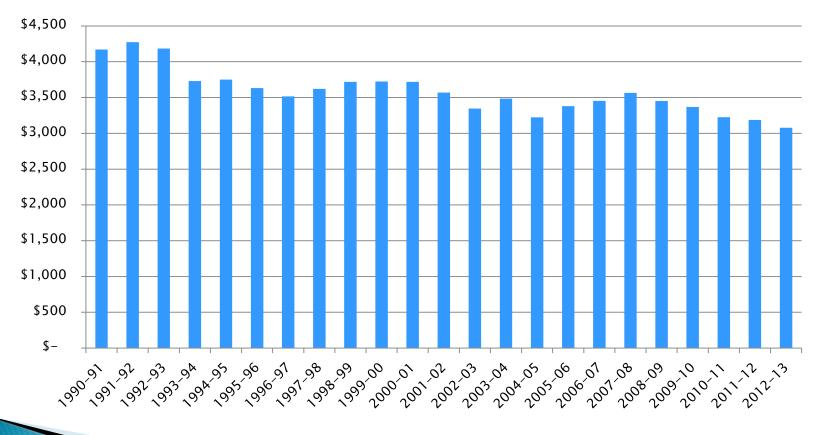
Total K-12 Formula Funding per ADMw





Total K-12 Formula Funding Inflation-Adjusted Per

ADMw





Goals of School Funding Formula

- Equalize funding across all districts
- Equalize funding between districts and education service districts (ESDs)
- Define equity according to student and district characteristics (weights)



Distribution Principles

- Equalize district funding:
 - Distribute all state funding
 - Account for all local revenue
- Equalize District and ESD funding:
 - Districts receive 95.5%
 - ESDs receive 4.5%
- District Equity:
 - More weights receive more funding
- Local Control:
 - Districts control spending decisions unless Legislature states otherwise

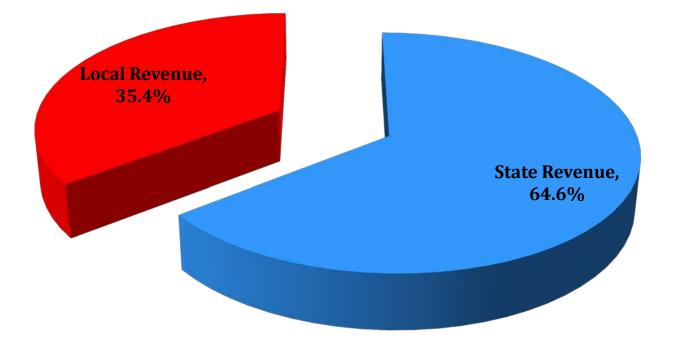


Formula Is Not

- A general cost reimbursement
- A revenue entitlement per student
- An assurance of funding stability or adequacy
- A measure of student outcomes
- An accountability system

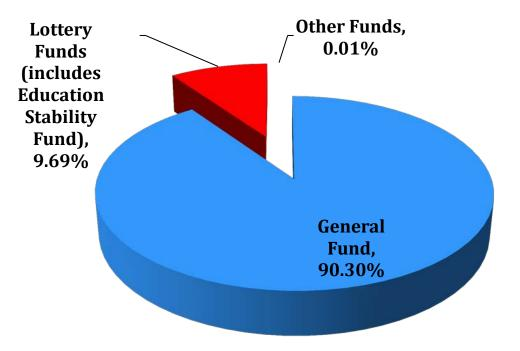


Current State and Local Revenue





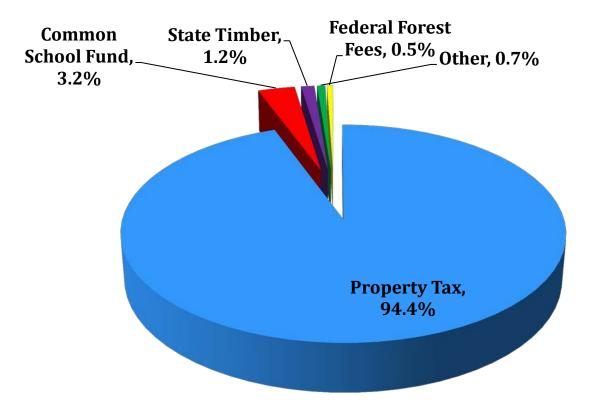
State Revenue (\$5.713 B)



2011-13 Biennium Includes \$125 million School Year Subaccount Funds



Local Revenue



Estimated for 2011-13 biennium



District and ESD Revenue

• Of the \$5.713 billion in state revenue

- 95.5% goes to Districts
- 4.5% goes to ESDs
- All local revenue stays with the school district or ESD where collected



State School Fund Components

Carve-outs

- Money set aside for specific purposes and grants
- Weights
 - Variables used to determine each district and ESD's share of state school fund



State School Fund: Specific Programs

- Talented and Gifted Education
 - \$350,000 per biennium
- Speech Pathology Program
 \$150,000 per biennium
- Long Term Care and Treatment and Oregon School for the Deaf
 - Approximately \$20 million per biennium
- Oregon Virtual School District
 - \$1.5 million per biennium



State School Fund: Sub-Grants

- Small High School Grant
 - \$2.5 million per year
 - Ends June 30, 2013
- High Cost Disability Grant
 - \$18 million per year
- Facility Grant
 - \$25 million per biennium
- Transportation Grant
 - Based on eligible transportation costs



State School Fund: Sub-Grants

High Cost Disability

- Reimburses districts for costs over \$30,000 per IEP student
- Facility Grant
 - Pays up to 8% of construction costs for new classroom furnishings
- Small High School Grant
 - Provides additional funds to small high schools



State School Fund: Sub-Grants

Transportation Grant

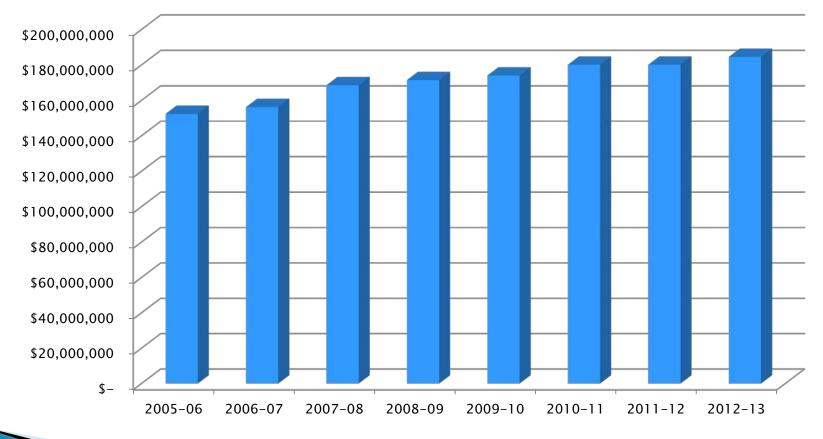
- Reimburses eligible transportation costs
- Reimbursement rates set by costs per ADMr
- Reimburse at 70%, 80% or 90% of eligible costs





Transportation Grant

Transportation Grant from 2005-06 to 2012-13



2011-12 and 2012-13 Estimated



Student Weights

- Average Daily Membership (resident)
 - Up to 1.0 weight
- Students eligible for Special Education
 - 1.0 weight up to 11% ADMr
- Special Education Students above 11%
 - Variable
- ESL students
 - 0.5 weight



Student Weights

- Pregnant and Parenting Students
 - 1.0 weight
- Students in Poverty
 - 0.25 weight
- Students in Foster care
 - 0.25 weight
- Students in Neglected/Delinquent Programs
 - 0.25 weight



School Weights

- Remote Small Elementary School correction
 - 8 miles from nearest elementary school in same district
 - No more than 28 students per grade
- Small High School Correction
 - No more than 350 students for 4 grades
 - No more than 267 students for 3 grades



School Weights

- Union High School
 - 1.2 weight per resident Average Daily Membership
- Elementary School District
 - 0.9 weight per resident Average Daily Membership





Weights

Category	Additional Weight
IEP	1.0
ESL	0.5
Pregnant and Parenting	1.0
Poverty	0.25
Foster Care	0.25
Neglected/Delinquent Students	0.25
Union High School Students	0.2
Elementary District Students	-0.1



Extended District ADMw

- Compares current year ADMw with prior year ADMw
- Uses the greater ADMw for funding purposes



Teacher Experience

- Recognizes that more experienced teachers may have increased costs
- Calculation (District Average State Average)
- Teacher Experience Factor may be positive or negative value



District Formula

- (District extended ADMw * (\$4,500 + [\$25 * (teacher experience difference]) * funding ratio) Local Revenue
 - District extended ADMw: District Weights
 - \$4,500: minimum funding
 - Funding Ratio completely distributes all State School Funds



ESD Formula

- Total of component school district grants * 4.5%; or
- \$1 million; whichever is greater

REGON EDucation What to Remember

- Formula combines local revenue and state revenue
- Formula driven by weights
- Goal of Formula is to ensure that 1 weight = 1 weight
- Weights describe specific characteristics of students and districts



Questions?