

MEMORANDUM

EUGENE WATER & ELECTRIC BOARD

PUBLIC AFFAIRS



Eugene Water & Electric (EWEB) Facts and Figures

Headquarters location: 500 E. Fourth Ave., Eugene, Ore. 97401

Founded: 1911

Type of utility: Municipal Public, chartered by the City of Eugene

Governance: Five-person Board of Commissioners directly elected to four-year terms by the

citizens of Eugene **Employees:** 506

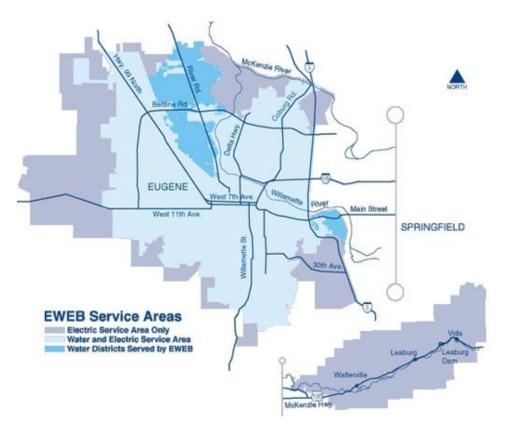
Service Area: 235.6 square miles

Total customers: 87,277

Residential customers: 78,056

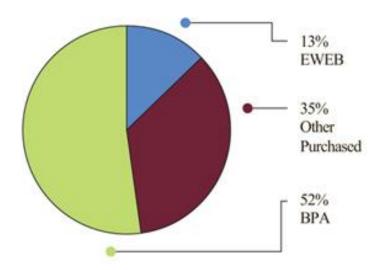
All-time peak one-hour demand: 627,000 kilowatts (Dec. 23, 1998)

Substations: 38

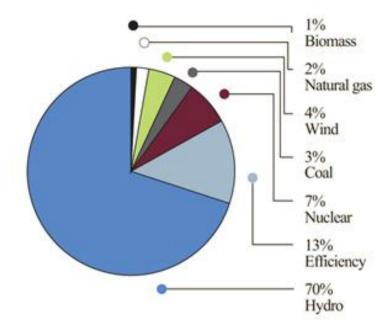


Eugene Water and Electric Board (EWEB) Electric Resource Portfolio

Resources by Supplier



Fuel Mix



EWEB-owned power projects

More than 20 percent of EWEB's power resources come from EWEB-owned power projects.

Resource Type	EWEB-Owned Resources	Rated Capacity (megawatts, or MW)	
Hydro			
	Carmen-Smith Hydroelectric Project	114 MVV	
	Smith Creek Hydroelectric Project	38 MW	
	Leaburg-Walterville Hydroelectric Project	24 MVV	
	Stone Creek Hydroelectric Project	12 MW	
Wind			
	Foote Creek I Wind Project	9 MW EWEB/41 MW TOTAL	
	Harvest Wind Project	20 MW EWEB/99 MW TOTAL	
Cogeneration			
	International Paper Cogeneration Plant	12.5 MW EWEB/25 MW TOTAL	
	Wauna Cogeneration Project	18 MW EWEB/36 MW TOTAL	
Total:		247.5 MW EWEB	

EWEB's long-term power purchase projects

Resource Type	Contract	Fuel	Capacity*	Location	Contract Termination Date
Mixed					
	Bonneville Power Administration	90% hydro	NA	multiple	Sept. 2028
Hydro					
	Priest Rapids Project	Not applicable	2 MVV	Grant Co., WA	March 2052
Cogeneration					
	Seneca	Wood waste	19.8 MW	Eugene, OR	April 2026
	Metro Wastewater	Biogass	0.8 MW	Eugene, OR	Sept. 2014
Wind					
	State Line	Not applicable	25 MVV	Umatilla Co., OR	Dec. 2026
	Klondike III	Not applicable	25 MVV	Sherman Co., OR	Nov. 2027
Solar PV					
	Customer generation contracts	Not applicable	3 MVV	Eugene, OR	various

^{*}Megawatts, or MW